# SECURITIES AND EXCHANGE COMMISSION

Washington, D.C. 20549

FORM 10-K

(Mark One)

| X | ANNUAL REPORT UNDER SECTION             | 13 OR 15(d) OF THE SECURITIES EXCHANGE ACT OF 19                               | 934                                 |
|---|---|--|-------------------------------------|
|   |   | For the fiscal year ended December 31, 2009                                    |                                     |
|   | TRANSITION REPORT UNDER SECT            | ION 13 OR 15(d) OF THE SECURITIES EXCHANGE ACT O                               | OF 1934                             |
|   |   | For the transition period from to  | _                                   |
|   |   | Commission File No. 333-148167   |                                     |
|   |   | DATA STORAGE CORPORATIO (Exact name of registrant as specified in its charter) | ON                                  |
|   | NEVADA                                  |  | 98-0530147                          |
|   |   | 401 Franklin Avenue<br>Garden City, N.Y 11530                                  |                                     |
|   |   | (212) 564-4922   |                                     |
|   |   | Securities registered under Section 12(b) of the Exchange Ad                   | ct:                                 |
|   | Title of each class registered:<br>None | Name of each   | exchange on which registered OTC.BB |
|   |   | Securities registered under Section 12(g) of the Exchange Ad                   | ct:                                 |

Securities registered under Section 12(g) of the Exchange Act

Common Stock, par value \$.001

(Title of class)

| Indicate by check mark if the registrant is a well-kn<br>Yes □ No ⊠  | own seasone     | d issuer, as defined in Rule 405 the Securition | es Act.                   |                                    |
|--|-----------------|---|---------------------------|------------------------------------|
| Indicate by check mark if the registrant is not requir<br>Yes □ No ⊠   | red to file rep | oorts pursuant to Section 13 or Section 15(d)   | of the Act.               |                                    |
| Indicate by check mark whether the registrant (1) hamonths (or for such shorter period that the registran Yes ⊠ No □                 |                 |   |                           |                                    |
| Indicate by check mark whether the registrant is a series □ No ☒   | hell company    | y as defined in Rule 12b-2 of the Exchange      | Act.                      |                                    |
| Check if there is no disclosure of delinquent filers in<br>best of the registrant's knowledge, in definitive pro-                    |                 |   |                           |                                    |
| Indicate by check mark whether the registrant has si posted pursuant to Rule 405 of Regulation S-T (§23 post such files). Yes □ No □ |                 |   |                           |                                    |
| Indicate by check mark whether the registrant is a ladefinitions of "large accelerated filer," "accelerated                          |                 |   |                           | smaller reporting company. See the |
| Large accelerated filer Non-accelerated filer (Do not check if a smaller reporting company)  |                 | Accelerated filer<br>Smaller reporting company  |                           |                                    |
| Revenues for year ended December 31, 2009: \$585,  | ,285            |   |                           |                                    |
| Aggregate market value of the voting common stock  | k held by noi   | n-affiliates of the registrant as of December   | 31, 2009, was \$6,832,699 |                                    |
| Number of shares of the registrant's common stock  | outstanding     | as of April 15, 2010 was: 13,665,399            |                           |                                    |
| Transitional Small Business Disclosure Format:<br>Yes □ No □   |                 |   |                           |                                    |
|  |                 |   |                           |                                    |
|  |                 |   |                           |                                    |
|  |                 |   |                           |                                    |

e

| <b>Table of Contents</b> |  |  |  |
|--------------------------|--|--|--|
|                          |  |  |  |
|                          |  |  |  |
|                          |  |  |  |

| SECURITIES AND EXCHANGE COMMISSION                  | 1  |
|---|----|
| Wshington, D.C. 20549                               | 1  |
| FORM 10-K   | 1  |
| PARTI   | 7  |
| ITEM 1 DESCRIPTION OF BUSINESS                      | 7  |
| Corporate History                                   | 7  |
| Overview of Data Storage Corporation & our industry | 7  |
| Description of Data Storage's Business by Division: | 9  |
| DSC Services  | 11 |
| Overview:   | 11 |
| Our Strategy:                                       | 11 |
| What We Do:   | 11 |
| Features and Benefits:                              | 11 |
| Equipment Maintenance Services                      | 11 |
| Overview:   | 11 |
| What We Do:   | 11 |
| Infrastructure Services                             | 12 |
| Overview:   | 12 |
| Our Strategy:                                       | 12 |
| What We Do:   | 12 |
| Benefits of Using DSC:                              | 12 |
| Industry Certifications and Affiliations:           | 12 |
| Data Center Services:                               | 13 |
| Overview:   | 13 |
| Our Strategy:                                       | 13 |
| What We Do:   | 13 |
| Benefits of Using DSC:                              | 13 |
| Security  | 13 |
| Overview:   | 13 |
| Our Strategy:                                       | 13 |
| What We Do:   | 13 |
| Benefits of Using DSC:                              | 13 |
| Wireless Services                                   | 14 |
| Overview:   | 14 |
| Our Strategy:                                       | 14 |
| What We Do:   | 14 |
| Vendors:  | 14 |
| Benefits of Using DSC:                              | 14 |
| Professional Services                               | 14 |
| Overview:   | 14 |
| Our Strategy:                                       | 14 |

What We Do:

| Benefits of Using DSC:   | 15 |
|--|----|
| Managed Services   | 15 |
| Overview:  | 15 |
| Our Strategy:  | 15 |
| What We Do:  | 15 |
| Each program is based upon the following:  | 16 |
| Benefits of Using DSC:   | 16 |
| Competition  | 16 |
| Principal competitors by service sector are:   | 16 |
| Typical Client Target  | 18 |
| Reasons to Select Our Services   | 18 |
| Market Size and Opportunity  | 18 |
| Healthcare DPS Product Offering  | 19 |
| About the Healthcare Unit  | 19 |
| Marketplace Differentiators  | 19 |
| Competitive Matrix   | 21 |
| Safe Data  | 22 |
| Pending the acquisition of Safe data, we have filed this term sheet.   | 22 |
| ITEM 1A RISK FACTORS   | 22 |
| ITEM 1B. UNRESOLVED STAFF COMMENTS   | 22 |
| ITEM 2. DESCRIPTION OF PROPERTY  | 22 |
| ITEM 3. LEGAL PROCEEDINGS  | 22 |
| ITEM 4. (REMOVED AND RESERVED)   | 22 |
| PART II  | 23 |
| ITEM 5. MARKET FOR COMMON EQUITY AND RELATED STOCKHOLDER MATTERS   | 23 |
| No Public Market for Common Stock  | 23 |
| Holders of Our Common Stock  | 23 |
| Stock Option Grants  | 23 |
| Registration Rights  | 23 |
| ITEM 6. SELECTED FINANCIAL DATA  | 23 |
| ITEM 7.MANAGEMENT'S DISCUSSION AND ANALYSIS OR PLAN OF OPERATIONS  | 23 |
| Company Overview   | 23 |
| Results of Operation   | 24 |
| Critical Accounting Policies   | 24 |
| Off Balance Sheet Transactions   | 25 |
| ITEM 7A. QUANTITATIVE AND QUALITATIVE DISCLOSURES ABOUT MARKET RISK.   | 26 |
| ITEM 8. FINANCIAL STATEMENTS AND SUPPLEMENTARY DATA.   | 26 |
| ITEM 9. CHANGES IN AND DISAGREEMENTS WITH ACCOUNTANTS ON ACCOUNTING AND FINANCIAL DISCLOSURE                             | 39 |
| ITEM 9A. CONTROLS AND PROCEDURES   | 39 |
| PART III   | 41 |
| ITEM 10. DIRECTORS, EXECUTIVE OFFICERS, PROMOTERS AND CONTROL PERSONS: COMPLIANCE WITH SECTION 16(A) OF THE EXCHANGE ACT | 41 |

| ITEM 11. EXECUTIVE COMPENSATION   | 44 |
|---|----|
|   |    |
| SUMMARY COMPENSATION TABLE  | 44 |
|   |    |
| ITEM 12. SECURITY OWNERSHIP OF CERTAIN BENEFICIAL OWNERS AND MANAGEMENT | 46 |
|   |    |
|   |    |
|   |    |

| ITEM 14. PRINCIPAL ACCOUNTANT FEES AND SERVICES   | 46 |
|---|----|
|   |    |
| PARTIV  | 48 |
|   |    |
| ITEM 15. EXHIBITS, FINANCIAL STATEMENT SCHEDULES. | 48 |
|   |    |
| SIGNATURES  | 49 |
|   |    |
| DATA STORAGE CORPORATION                          | 49 |
|   |    |

# PART I

## ITEM 1. DESCRIPTION OF BUSINESS

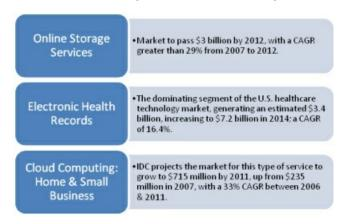
#### Overview

## CORPORATE HISTORY

Euro Trend Inc. was incorporated on March 27, 2007 under the laws of the State of Nevada. On October 20, 2008 we completed a Share Exchange Agreement whereby we acquired all of the outstanding capital stock and ownership interests of Data Storage Corporation. In exchange we issued 13,357,143 shares of our common stock to the Data Storage Shareholders. This transaction was accounted for as a reverse merger for accounting purposes. Accordingly, Data Storage Corporation, the accounting acquirer, is regarded as the predecessor entity.

# OVERVIEW OF DATA STORAGE CORPORATION & OUR INDUSTRY

Data Storage Corporation ("Data Storage" or "DSC"). Data Storage provides technical professional services focused on managing customized, powerful, premium solutions for data protection, data management cloud computing including: Storage Infrastructure Design and Management, Business Continuity Planning and Disaster Recovery, Virtualization, Data Archiving, Disk and Transaction Mirroring, and Internet Services..



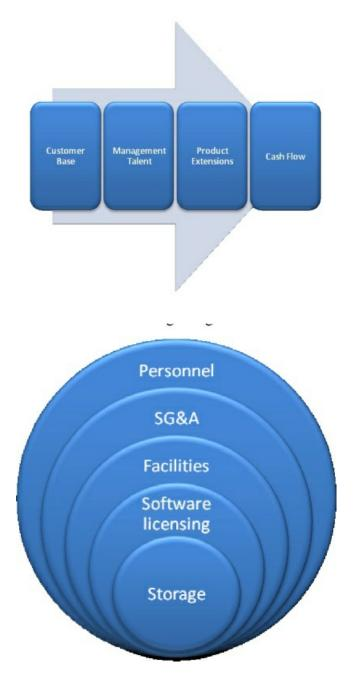
Delivering and supporting through its divisions and Joint Venture, professional services providing a broad range of premium solutions in electronic data storage and protection. Clients look to DSC to ensure disaster recovery and business continuity, strengthen security, and to meet increasing industry compliance, State and Federal regulations. The company markets to business, government, education, and the healthcare industry by leveraging leading technologies such as Virtualization, Cloud Computing, and Electronic Medical Records (EMR). The company provides hardware, Software-as-a-Service, managed IT services, installation, and maintenance. To protect and leverage customer investments, DSC provides a range of top-quality professional services and proactive customer support, directly, as well as through authorized partner organizations.



Data Storage derives revenues from the sale and subscription of solutions that provide businesses, education, government and healthcare protection of critical electronic data. In 2009 revenues consisted primarily of offsite data backup, de-duplication, Continuous data protection, private cloud Disaster Recovery solutions, Electronic Medical Records, protecting information for our clients. We have operations in our datacenter in Westbury, New York and a disaster recovery facility which is located over 1,000 miles away from the primary data center. We deliver our services over a highly intelligent, reliable, redundant and secure fiber optic network, with separate and diverse routes to the Internet. The network and geographical diversity is important to clients seeking storage hosting and Disaster Recovery solutions, ensuring protection of data in the case of a network interruption.

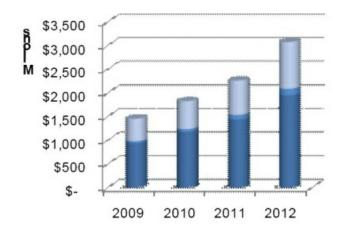
| NAME (Location)          | TYPE OF BREACH      | # OF<br>RECORDS |
|--------------------------|---------------------|-----------------|
| Harvard Law School       | Lost backup tapes   | 21,000          |
| University of Utah       | Stolen backup tapes | 1,300,000       |
| University of Miami      | Stolen backup tapes | 2,100,000       |
| University of Michigan   | Stolen backup tapes | 8,585           |
| Johns Hopkins University | Lost backup tapes   | 52,000          |
| NY Social Security Admin | Lost Data Disk      | 969             |
| Bristol-Myers Squibb     | Lost backup tapes   | 42,000          |
| Lost backup tapes        | Lost backup tapes   | 80,000          |

Data Storage is in the position today to leverage our infrastructure and leadership team to grow revenue to significant levels by acquisitions of synergetic data protection and cloud storage businesses that provide data backup services, disaster recovery and business continuity solutions, store data for future access for e-discovery, e – title and electronic medical information. DSC believes opportunities exist to acquire synergistic service providers to enhance our products and services portfolio, expand our management and increase our cash flow.



Our aim is to reduce costs through economies of scale while increasing local market share and consolidating efforts during the current economic environment. Over 4,000 service providers exist today, providing DSC with ample acquisition targets. Initial acquisitions will be derived from companies that offer similar services to Data Storage as greater economies of scale can be realized using this strategy improving net income. These acquisitions will become partners of DSC and continue to offer solutions under the DSC brand.

We believe that the opportunity exists today to roll up customer bases as well as acquire companies. This strategy will enable Data Storage to create a national presence as the premiere brand. The roll up of these technical consulting companies and system integrators will also form a powerful distribution channel for both our current and future product service offerings. Acquisition activity including organic growth is forecasted at \$6 Million for 2010 and \$11 Million for 2011. These revenue outlooks form the base line revenue for each consecutive year since revenue is monthly recurring and normally under agreements that range from 12 months to 36 months.



The marketplace providing professional services that specializing in Disaster Recovery and Business Continuity are segmented into systems integrators that have added data protection services as an additional product line adding to their bundle of services and products, focused on smaller clients. A few very large professional services providers such as IBM and SunGard focus on the enterprise level organizations greater than 1,500 employees, therefore leaving small and medium size organizations under-served for top level professional services for Disaster Recovery solutions under DSC's professional services umbrella.

According to IDC in its recent research study entitled "Storage-as-a-Service: Commercial Opportunities," demand for online storage services is very strong in small, mid-size, and large firms that are facing budgetary and IT staffing pressures. The study states that these firms are evaluating online storage services and storage capacity for backup/disaster recovery, long term record retention, business continuity and availability. DSC aims to meet this demand by recommending, implementing, and providing solutions in these areas. In its Worldwide Storage-as-a-Service Market Size and 2008-2012 Forecast, IDC predicts that customers will continue to invest strongly in various forms of online storage services, forecasting this market to pass the \$3 billion mark by 2012, with a CAGR greater than 29% from 2007 to 2012.

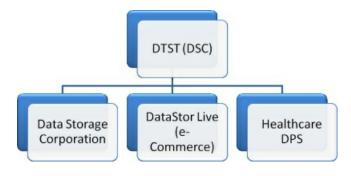
On our Healthcare unit trends in the industry are as follows: Healthcare DPS, a division of Data Storage, provides data protection technology and services for hospitals, nursing and residential care facilities, physician's offices, home healthcare service companies, dental offices, alternative healthcare offices, outpatient care centers, ambulatory healthcare service companies, and medical and diagnostic laboratories in the New York metropolitan area. Healthcare DPS assists Healthcare Providers in complying with HIPAA and other federal and local regulations on data protection. With zero tolerance for downtime, larger healthcare organizations require extremely reliable mission-critical data protection services. A host of state and industry regulators are now urging, and in some cases requiring, the development of business continuity and disaster recovery plans to ensure the backup, protection and recovery of data on a long-term basis. Internet Services over Ethernet is rapidly becoming the technology of choice to address these critical data center needs, because of its ability to provide transparent connectivity over the wide area. Data Storage offers an array of services in order to satisfy all of the aforementioned requirements.

As outlined in the 2008 HIMSS/HIMSS Analytics Ambulatory Healthcare I.T. Survey, there is no clear leader in the Electronic Medical Records market. According to BCC Research, software applications (EHR) is the dominating segment of the U.S. healthcare technology market, generating an estimated \$3.4 billion, increasing to \$7.2 billion in 2014; a CAGR of 16.4%. A June 2008 survey published in the New England Journal of Medicine revealed only four percent of U.S. physicians providing direct patient care have a full EHR system, and only 13 percent have a basic system. Through the 2009 Economic Stimulus Package, the CMS will subsidize the cost of EHR systems by paying physicians \$44,000 to \$64,000 over five years, beginning in 2011, for deployment and 'meaningful use' of certified EHRs. According to a Congressional Budget Office review, the incentive is expected to increase physicians' use of EHR to 90 percent in the next decade. Marketing EHR solutions and related services under its **Healthcare DPS**brand, DSC is well positioned to take advantage of increased state and federal regulations and incentives designed to transform healthcare from today's largely paper-based disparate system to one that is electronic and interconnected.

On our E-commerce unit, the company provides low cost online data backup brandDataStor Live. DataStor Live is powered by cloud computing based platforms and provide service to home users, small-office and home-office workers. IDC projects the market for this type of service to grow to \$715 million by 2011, up from \$235 million in 2007. DataStor Live offers a similar service to EMC's Mozy which was acquired in September 2007 from Berkley Data Systems in a \$76M deal.

We have created significant momentum since the acquisition share exchange with Data Storage Corporation.

## DESCRIPTION OF DATA STORAGE'S BUSINESS BY DIVISION:



Data Storage Corporation delivers and supports through its various divisions a broad range of premium solutions focusing in electronic data storage and protection. Clients look to DSC to ensure disaster recovery and business continuity, strengthen security, and to meet increasing industry, State and Federal regulations. The company markets to business, government, education, and the healthcare industry by leveraging leading technologies such as Virtualization, Cloud Computing, and Electronic Medical Records (EMR). The company provides hardware, Software-as-a-Service, managed IT services, installation, and maintenance. To protect and leverage customer investments, DSC provides a range of top-quality professional services and proactive customer support, directly, as well as through authorized partner organizations.

## **DSC Services**

We offer the following services to our clients.

#### OVERVIEW

Data Storage Corporation provides data protection and information management solutions using our secure, encrypted, disk-based backup, storage and archiving systems. We specialize in protecting, managing, backing up and restoring valuable corporate information by automatically getting data stored, safely and securely, off-site. Our solutions help clients reduce the risks and cost associated with data protection, information recovery, disaster planning and regulatory compliance. Our company protects and ensures that information assets are secure and restorable on demand.

#### OUR STRATEGY:

Specializing in Off-site Backup and Archiving, DSC can support your environment with protection for all your data across the network as well as keeping it secured safely off-site in two geographically diverse datacenters. Our enterprise backup solution is integrated and built with all the latest feature sets an organization could ask for. This provides your organization with the best tools and features for disaster recovery and business continuity.

#### WHAT WE DO:

We provide online backup services that transfer your information over the Internet or on a dedicated private circuit to our secure company owned off-site storage location. Our online backup service provides the most advanced data protection solution for small and medium businesses. Our service turns an ordinary server into a powerful and fully automated network backup device.

# FEATURES AND BENEFITS:

- · Simple to grow Simple to manage
- · Reduces operational overhead while freeing up staff to focus on higher priority tasks.
- · Agent-less No agents to install on any machine (Some limitations apply to MS Exchange, GroupWise, Lotus Notes and MS SharePoint).
- · Backed up data can be archived for long term storage.
- · Always secure with 256-bit AES encryption.
- · Centralized management interface, email or SNMP alerts, extensive logging and reporting for audits and verification.
- · Tape-less Disk to Disk No more manual handling of tapes.
- · Continuous Data Protection for email and data files.
- · Customizable retention policies and software parameters.

# **EQUIPMENT MAINTENANCE SERVICES**

# OVERVIEW:

The service employs a HotSpares strategy which essentially means we have live running servers and arrays in facilities:

- · Guaranteed working spare when going on calls (No DOA)
- · Test all components from the field from our suppliers
- · Provides continuing education and troubleshooting in the field

Mean time to repair (Call Closure) is less than three (3) hours according to nationwide statistics. We will provide you with engineering services nationwide for installation, De-Installation and Re-Location Services as well as a multitude of professional services, local to your site (available from 35 offices, covering most major cities in USA).

#### WHAT WE DO:

We support the following platforms:

- · IBM Systems and Storage
  - o RS/6000's including legacy products
  - o pSeries
  - o ISeries
  - o zSeries (Direct)
  - o zSeries, Blades and Netfinity Series
  - o Tape Libraries, SSA & FastT Storage
  - o AIX Operating System Software Telephone support is available. Extended AIX and OS/400 support is available through a partner.
- · SUN Microsystems Servers and Storage
  - o ALL SPARC and legacy products
  - o ALL SUN Ultra products and Enterprise Servers including the 10K
  - o ALL StorEdge Products, including many StorageTek Products
  - o Solaris Operating System Software Telephone support is available. Authorized software support and patch downloads are available direct through SUN. Ask us to assist in determining the need.
- · Hewlett-Packard Servers and Storage
  - o All Digital Equipment Corporation (DEC) legacy products (VAX & Alpha)
  - o All Compaq products (Proliants, Blades and StorageWorks)
  - o All HP 9000 Servers and 3000 Servers
  - o All Integrity Servers and Storage Products
  - o OpenVMS and HP-UX Operating System Software Telephone support is available. MPE Software Support is available as well.
- · Dell PowerEdge Servers and PowerVault Storage
  - o All Dell Poweredge Products both in and out of warranty
  - o All Dell PowerVault Servers including many NetApp and EMC Products
  - o All Dell PowerConnect Switches
- · EMC Clariion Storage Arrays
  - o All Clariion Products
  - o Brocade & McData Swtiches
  - o Tier 2 Support Available

# Infrastructure Services

#### OVERVIEW:

Whether you need to upgrade your existing infrastructure, or are adding a new location, our team of skilled expert's works with you to evaluate the capabilities of your existing infrastructure and makes recommendations for supporting new applications and services to accommodate your future growth. We then design, install and implement a solution handmade for your business.

#### OUR STRATEGY:

Specializing in Low Voltage systems, DSC supports your ongoing need for new technology, transforming your communications system from just cables and connectors to an integrated solution for voice, data, audio and visual communications. Our services include Structure Cabling and Voice-Data-Fiber-CATVCCTV-Access Control.

# WHAT WE DO:

From premise cabling systems to data centers, overhead paging to concert sound systems, CATV systems to security, our extensive engineering and technical background enables us to provide and unsurpassed level of service.

# BENEFITS OF USING DSC:

Our commitment to our clients' best interest, and our vendor neutral approach, assure unbiased consultation and full access to world-class technologies. Our highly trained technicians are constantly updated on the latest technology, products and installation practices. Each installation is tested and certified; every detail is documented and labeled according to TIA/EIA 606 standards. Final test results and as-built CAD floor plans are submitted upon project completion.

# INDUSTRY CERTIFICATIONS AND AFFILIATIONS:

· BICSI · HubbelGeneral
· ANSI · Berk-Tek
· EIA/TIA 606 Standards · Systimax
· National Electric Code · Corning
· Panduit (PCI) · Commscope
· Belden · B-Line
· Leviton · Amp/Tyco

Union and Non Union Labor
· CWA (NY, NJ)
· IBEW (NJ)

#### **DATA CENTER SERVICES:**

#### OVEDVIEW

Data Storage Corporation is pleased to bring the finest data center specialists to perform your latest upgrade or build your new installation. Our outstanding cabling services, plug & play, rack and stack, inter-rack cabling and network patching are just part of our thorough approach to assure your critical success.

#### OUR STRATEGY:

The essential elements for a well executed data center include:

PDU, CRAC, UPS and Generator Hot/Cold Aisle, High/Low Density Structured Cabling Requirements, "Streets and Avenues" Raised Floor Requirements (Above or Below) Cabinet/Hardware Planning "Room-Ready" Criteria and Implementation.

#### WHAT WE DO:

Data Storage Corporation will carefully follow a systematic process for building/upgrading your data center to achieve your desires. For best results, let us do it all:

Data Center and Technology Room Design Structured Cabling Design and Analysis Site Selection Analysis and Base Building Design Strategic Planning Point Of Distribution (POD) Installations IT and Construction Project Management.

#### BENEFITS OF USING DSC:

- · Consistent end-to-end project management.
- · Complete follow through in bid process, from drawings and specifications to negotiations and recommendations.
- · Continual review of master schedule to assure adherence.
- · Vendor-nuetral purchasing of only the best materials.
- · Strict problem/prevention/resolution procedures keep the project on target.

# SECURITY

#### OVERVIEW:

There are literally thousands of ways a factory, storefront or other building can have its security and safety compromised. For many business owners and operations executives, security isn't about the problems you see. It's about the problems you don't see. How do you find the right measure of protection? Whether you've had a security failure or are simply concerned about preventing one, DSC can provide the latest technology and attentive service to meet your need.

## OUR STRATEGY:

A great system is just the beginning of a comprehensive security solution. Careful pre-planning and proper installation are key to getting the best possible results. Data Storage Corporation's team of experienced professionals ensures that every aspect of security protection you need is never overlooked, and that your top-quality components perform to the highest industry standards. Our ever-present support is just a phone call away to assure your continuous peace of mind.

# WHAT WE DO:

- · Burglar and Fire Alarm Systems
- · Video Surveillance
- · Electronic Access Control
- · Monitoring Services. (Including Web-Hosted)

# BENEFITS OF USING DSC:

- $\cdot$  Expert professional design and installation.
- · Custom evaluation to define your exact requirements.
- · Protection available for any size facility.
- · We are licensed and fully comply with state/local codes and insurance requirements.
- · Security review before installation to confirm your level of protection.

# WIRELESS SERVICES

#### OVERVIEW:

Wireless solutions play an important role in the achievements and advancements made by systems users every day. More and more, previously difficult or unworkable situations are accomplished elegantly by properly deployed wireless technology. Expansion and upgrade possibilities for your existing wireless applications are greater than ever. Is a wireless solution really right for you? How do you arrive at the best solution for your growing needs? You can turn to Data Storage Corporation for the most complete answers.

#### OUR STRATEGY:

You need a versatile supplier to assure that the correct strategy, from the many available, is applied to your situation. Some of the most important tasks supported by wireless each require specialized expertise. These include indoor wireless LAN (Wi-Fi), outdoor licensed and unlicensed wireless links, wireless sports and entertainment, video surveillance, voice over wireless LAN, and cellular reinforcement for office buildings, campuses, indoor or outdoor arenas, etc.

#### WHAT WE DO:

- · Point to Point / Point to multipoint Microwave design and deployment
- · 802.11X Site Surveys (Indoor/Outdoor)
- · Predictive analysis
- · Cellular reinforcement (Providing additional cellular coverage to weak areas)

## VENDORS:

- · Cisco Networks
- · Trapeze Networks
- · Meru Networks
- · Firetide

- ·Bridgewave
- · Cerragon
- · Andrew DaS
- · Mobile Access

### BENEFITS OF USING DSC:

- · The same level of expertise is assured throughout our nationwide service area.
- · Our vendor-neutral approach frees us to meet your highest expectations.
- · Serving every location from small office to large hotel, office building, convention center or stadium.
- · Our application integration process assures that your system functions will work together smoothly.
- · Our broad understanding enables your system to perform efficiently and economically.

#### PROFESSIONAL SERVICES

# OVERVIEW:

You need to get the most out of every dollar you spend. That's why Data Storage Corporation's Technology Division offers you a proven, comprehensive selection of professional services designed to help you fully leverage the value of your investment in Information Systems Performance Management.

# OUR STRATEGY:

DSC Professional Services include the three most critical areas of service - -deployment, performance and best practices. Specific services are available for end to end IT and infrastructure assessments to design build engagements. Our products, and all services, can be easily customized to fit your IT and business needs. Our consultants are experts in many technology disciplines and will provide you with a wealth of knowledge, tools, skills and expertise. This means that your staff can work with the confidence of knowing that their needs are paramount.

# WHAT WE DO:

DSC Professional Services for planning, design, deployment, performance and best practices can help you speed time to value and increase ROJ for your DSC investment:

- · Staffing
- · Gap Analysis
- · Systems Integration and Design

- · Technology Assessments
- · Telecommunications Audits
- · Managed Services
- · Corporation Relocations
- · Technology Deployment
- · Network, Systems and broadband engineering consulting
- · Server farm virtualization analysis, design and implementation

## BENEFITS OF USING DSC:

- · Develop a robust road map via DSC's audit services to increase efficiencies and develop pragmatic action plans to meet any business goal.
- · Accelerate deployment through proven procedures and deep technology expertise.
- · Maximize performance with proactive audit and analysis, backed by fast problem response.
- · Leverage best practices that include DSC's proprietary processes and intellectual capital gathered from numerous successful engagements.
- · Speed time to value with DSC's tools, procedures and assistance.
- · Minimize risk by adopting a proactive service management approach.

## MANAGED SERVICES

## OVERVIEW:

Plagued by system downtime, viruses, spyware, losses of productivity, and every other excuse for why the computer system you rely upon to run your business is not working consistently and as expected? These distractions are unnecessary and very expensive.

## OUR STRATEGY:

## Proactive, Flexible, Affordable, Managed...

Data Storage Corporation understands this. We also know that businesses are constantly challenged by the task of managing the demands of growing their business while coping with continuous technology challenges. Our focus is to keep your systems operational and available so that you can focus your efforts on the demands of growing your business, managing costs and increasing revenues. We want to help you realize the productivity gains and ROI you have been expecting from your computer systems. Managed Services from Data Storage Corporation consists of various service level offerings that provide affordable proactive IT management and support to growing businesses. Utilizing our unique framework referred by us as DSC-MS for providing managed IT services, Data Storage Corporation provides a range of proactive services to keep your computer systems up and running and your people and business productive. It's not just about monitoring, that just lets you know something is wrong. It's not just about remote access to your systems to troubleshoot issues.

# WHAT WE DO:

By utilizing technology, daily, weekly and monthly IT tasks can be automated and scheduled to ensure all tasks are completed and reported consistently without fail. As the tasks run, valuable data is gathered to spot trends and patterns which can be used to plan system changes or enhancements. This reduces or eliminates any impact on the business. Proactive managed services eliminate the scenario of calling and waiting for the "computer guy". Potential issues and problems are prevented. Systems and people remain productive and working. In the case where problems do occur, response times can often be within minutes. Consistency is the cornerstone of DSC-MS consistency creates reliability and renders no surprise expenditures or billings. How many times have you received a bill that you couldn't understand or begin to determine if it was justified?

#### EACH PROGRAM IS BASED UPON THE FOLLOWING:

- · Site Assessment and Inventory
- · Proactive Service
- · Management and Status Reporting
- · Best Practice Driven
- · Automated and Reliable

#### BENEFITS OF USING DSC:

Our goal is to serve as your technology partner with a focus on providing solutions. By using a consultative approach to evaluate your business and technology needs, we can advise on the best solutions for your current and future needs.

- · Reliability
- · Security
- · Consistency
- · Productivity Gains
- · Cost Management and Control
- · Performance
- · Managed Expansion and Growth

Data Storage Corporation provides you with a single source of professional expertise and resources you need to streamline system management and support functions at an affordable price. Data Storage Corporation uses advanced processes, tools and methodologies, to deliver superior services that match your needs.

# COMPETITION

PRINCIPAL COMPETITORS BY SERVICE SECTOR ARE:

# **Data Protection**

Commvault- a software company focused primarily on data management. Uses singular architecture based on Common Technology Engine to deliver data movement and expansion to changing business requirements. Commvault offers a team of engineers and consultants for customizing solutions for customers in six continents.

Symantec – parent company of Norton is an industry leader in electronic messaging security, offering solutions for instant messaging, anti-spam, anti-virus, legal and content compliance, legal discovery and message archiving.

CA (Computer Associates) - offers data protection with a multi-layered solution that combines data backup, security, replication and failover.

# **Data De-Duplication**

<u>Diligent</u> is an innovator in enterprise-class disk-based data protection solutions. Recently acquired by IBM, it is the inventor of ProtecTIER, de-duplication platform capable of inline de-duplication, eliminating redundant data and amount of physical storage required.

NetApp – is a creator of storage and data management solutions for maximizing cost efficiency, offering single platform for a range of networked environments. Infrastructure solutions include archive and compliance, business continuity, disk to disk backup, storage consolidation and testing & development.

Overland Storage— this company offers a complete set of data protection appliances for small and midrange customers, to reduce backup window and simplify data retention. Emphasis is on improving data recovery speed and cost effective methods of disaster recovery.

Quantum – global specialist in backup and recovery as well as archiving of data. It was the first to market variable length de-duplication, virtual tape library for open systems and unified disk to disk backup systems.

# Virtual Tape Library

<u>Data Domain</u> - is aimed at reducing or eliminating tape infrastructure with disk and network based data protection. Services include file storage, backup, disaster recovery, long term retention of enterprise data and litigation support as well as regulatory compliance assistance.

<u>Falconstor</u> implements solutions using Continuous Data Protector, virtual tape library and network storage server. It offers a complete line of energy conscious solutions for various industries using their IPstor storage virtualization platform.

Sepaton – is a provider of VTL solutions for data protection, offering products and services to assist in a wide range of data protection issues such as backup performance, regulatory/corporate compliance, disaster recovery and containment of IT costs.

## Off-Site Data Vaulting

There are many companies providing data vaulting services, from companies purchasing wholesale without a data center or equipment and these that have invested in equipment and software licensees. A smaller segment of companies have developed software that provide for data vaulting some of which only license their software and others that compete with their licensees.

<u>Evault</u> – offers online backup and recovery solutions allowing automatic storage of critical data and off-site vaults. It offers a broad range of services including archiving, email compliance, eDiscovery, business continuity planning and disaster recovery testing.

<u>Sungard</u> is a leader in software and processing technology for the financial services, higher education and public sector industries. It is a major provider in information availability solutions, managed IT as well as services for applications and data center outsourcing.

<u>Live Vault / Iron Mountain</u> - offers online backup and recovery solutions allowing automatic storage of critical data and off-site vaults. It offers a broad range of services including archiving, email compliance, eDiscovery.

# **Storage Drives**

<u>IBM</u> – (International Business Machines Corporation) specializes in computer and technology consulting as well as manufacturing and selling computer hardware and software. Infrastructure services include hosting, from mainframe to nanotechnology.

# TYPICAL CLIENT TARGET

## Physician

- · < 30 Doctor Practice
- · Electronic Medical Records
- · Server
- · PC's
- ·Scanner
- · Managed IT Services
- · Paper Chart Scanning
- · Compliance Documentation
- · VOIP Phone Systems

# REASONS TO SELECT OUR SERVICES

## **Government Incentives**

- · \$19 billion in Stimulus Package Distributions
  - o \$44,000 to \$64,000 per provider to implement or upgrade EH
  - o Penalties for non-use by 2015 (2012 for e-RX)

# **Tax Deductions**

· Section 179 allows full depreciation of hardware and software until 12/31/2009

# Subsidies

- · Relaxed Stark (Anti-Kickback) Law permits hospitals to subsidize systems for physicians
- · Regional Health Information Organizations offer financial assistance for implementing EHR

# MARKET SIZE AND OPPORTUNITY

The U.S. market for healthcare IT expected to be worth \$4.0 billion in 2009

- Increasing to \$9.0 billion in 2014
- CAGR of 17.5%

Software applications (EHR) segment dominates the market

- Generates an estimated \$3.4 billion in 2009
- Expected to increase to \$7.2 billion in 2014
- CAGR of 16.4%
- 66% of physicians do not have EHR

Dedicated hardware is the second largest segment

- Worth \$636.8 million in 2009
- Increasing to \$1.8 billion in 2014
- CAGR of 22.9%

# Hospital

- · Roadmap to HER
- · Charge Capture
- · e-discovery
- · Off-site Data Vaulting
- ·Storage
- · Telecommunications

# Sources:

- 1. 2008 HIMSS/HIMSSA Analytics Healthcare IT Survey
- 2. BCC Research (2009) Healthcare Information Technology Wellesly BCC Research

## HEALTHCARE DPS PRODUCT OFFERING



# ABOUT THE HEALTHCARE UNIT

- · To provide reliable care quality enhancing solutions
- · To empower providers to improve profitability
- · To protect & insure the privacy & security of electronic protected health information

# **Company Overview**

- · Division of DSC
- · Health IT solution provider
- $\cdot$  Serving Group Practices, Nursing Homes, Assisted Living Facilities, and Hospitals the NY Metro area & beyond.

# MARKETPLACE DIFFERENTIATORS

- We are a local company
  - o We service the New York Metro Area
  - o We are headquartered in Garden City (Long Island)
  - o Our support staff is located throughout New York
- Our staff is well trained and highly skilled
  - o All employees are Certified HIPAA Professionals
  - o All employees attend ongoing mandatory training sessions
  - o All employees have healthcare experience
- We have done the research
  - o Many products are well endorsed and/or certified
    - CCHIT

Bronx County, Texas Medical Institution, Suffolk Academy of Medicine, Queens Medical Society, State & Federal Agencies and RHIO.

# **Competitive Matrix**

|                     | DSC Backup  | Carbonite   | Mozy  |
|---------------------|---|---|---|
| Compression         | Compressed, compresses all data before sending to our data centers, and we only bill on compressed storage.   |   | ot Uncompressed, Mozy does not compress in data, and bills on uncompressed storage. |
| Data Centers        | Two Data Centers, Two (2) Tier-IV SAS70 type II data centers, replicating data over a dedicated connection. The two data centers are on opposite coasts ensuring that if a natural disaster disables one center, your data is still safe. |   |   |
| Retention Level     | Customizable, Unlimited, We allow unlimited revisions, data will not be deleted off of our servers unless you specifically delete it (to save from losing data you may need to get back later)  | deleted from your local machine, will be purged from Carbonite                            |   |
| Exchange<br>Backups | Backs up Exchange, Uses Microsoft best practices to back up Exchange, both a the Information Store level, and at the Mailbox and Message level.   | t Does not back up Exchange, N<br>functionality or plugin to back u<br>Microsoft Exchange |   |
| HIPAA<br>Compliance | YES, Revision rules and retention period allow for the backups to comply with HIPAA compliance specifications   | NO, Retention level does not allow<br>for HIPAA compliance                                | wNO, Retention level does not allow for HIPAA compliance                            |
|                     |   |   |   |

# SAFE DATA

PENDING THE ACQUISITION OF SAFE DATA, WE HAVE FILED THIS TERM SHEET.

# ITEM 1A. RISK FACTORS

Not Applicable

# ITEM 1B. UNRESOLVED STAFF COMMENTS

Not Applicable.

# ITEM 2. DESCRIPTION OF PROPERTY

Our principal office is located at 401 Franklin Avenue, Garden City, NY 11530. Our telephone number is (212) 564-4922.

# ITEM 3. LEGAL PROCEEDINGS

We are currently not involved in any litigation that we believe could have a materially adverse effect on our financial condition or results of operations. There is no action, suit, proceeding, inquiry or investigation before or by any court, public board, government agency, self-regulatory organization or body pending or, to the knowledge of the executive officers of our company or any of our subsidiaries, threatened against or affecting our company, our common stock, any of our subsidiaries or of our company's subsidiaries' officers or directors in their capacities as such, in which an adverse decision could have a material adverse effect.

# ITEM 4. (REMOVED AND RESERVED)

# **PART II**

# ITEM 5. MARKET FOR COMMON EQUITY AND RELATED STOCKHOLDER MATTERS

# No Public Market for Common Stock

A symbol was assigned for our securities so that our securities may be quoted for trading on the OTCBB under symbol DTST. Minimal trading occurred through the date of this Report. There can be no assurance that a liquid market for our securities will ever develop. Transfer of our common stock may also be restricted under the securities or blue sky laws of various states and foreign jurisdictions. Consequently, investors may not be able to liquidate their investments and should be prepared to hold the common stock for an indefinite period of time.

| Quarter ended     | Low Price | =   | <u>Hi</u> | igh Price |
|-------------------|-----------|-----|-----------|-----------|
| December 31, 2009 | \$ 0      | .25 | \$        | 1.00      |

## HOLDERS OF OUR COMMON STOCK

As April 15, 2010, we had we had 34 record holders of our Common Stock.

#### STOCK OPTION GRANTS

As of April 15, 2010 we granted options to purchase 2,929,432 shares of common stock.

#### REGISTRATION RIGHTS

We have not granted registration rights to the selling shareholders or to any other persons.

# ITEM 6. SELECTED FINANCIAL DATA

Not applicable.

# ITEM 7. MANAGEMENT'S DISCUSSION AND ANALYSIS OR PLAN OF OPERATIONS

#### COMPANY OVERVIEW

Data Storage Corporation ("Data Storage" or "DSC"). Data Storage provides technology professional services focused on managing customized, powerful, premium solutions for data protection, data management including: Storage Infrastructure Design and Management, Business Continuity Planning and Disaster Recovery, Virtualization, Archiving, Disk and Transaction Mirroring, and Internet Services..

Delivering and supporting through its divisions and Joint Venture, professional services providing a broad range of premium solutions in electronic data storage and protection. Clients look to DSC to ensure disaster recovery and business continuity, strengthen security, and to meet increasing industry, State and Federal regulations. The company markets to business, government, education, and the healthcare industry by leveraging leading technologies such as Virtualization, Cloud Computing, and Electronic Medical Records (EMR). The company provides hardware, Software-as-a-Service, managed IT services, installation, and maintenance. To protect and leverage customer investments, DSC provides a range of top-quality professional services and proactive customer support, directly, as well as through authorized partner organizations.

Data Storage Corporation derives its revenues from the sale of solutions that provide businesses protection of critical electronic data. Primarily, these services consist of email storage and compliance solutions; off site data back up; continuous data protection; data duplication; high availability replication and virtual tape libraries for disaster recovery and business continuity. The Company has Data Centers in Westbury, New York and maintains equipment under a strategic alliance with Broadsmart a VOIP company in Fort Lauderdale, Florida to provide redundant data protection.

We service customers from our New York premises which consist of modern offices and a technology suite adapted to meet the needs of a technology based business. Our primary role is to provide, maintain and develop the network hub hardware and software to meet the needs of our customers.

Data Storage varies its use of resource, technology and work processes to meet the changing opportunities and challenges presented by the market and the internal customer requirements.

#### RESULTS OF OPERATION

Year ended December 31, 2009 as compared to December 31, 2008

Net sales. Net sales for the year ended December 31, 2009 were \$585,285, a decrease of \$44,390, or 7.1%, compared to \$629,675 for the year ended December 31, 2008. The decrease in sales for is primarily attributable due to industry wide price compression.

Cost of sales. For the year ended December 31, 2009, cost of sales increased \$113,796 to \$459,803. The increase is due to the addition of managed services, the sale of hardware on a resale basis. The Company's gross margin decreased to 21.4 % for the year ended December 31, 2009 as compared to 45.0% for the year ended December 31, 2008. Price compression against fixed operating costs on the data backup business combined with the addition of managed services and hardware resale which both carry lower gross margins account for the decrease.

Operating Expenses. For the year ended December 31, 2009 operating expenses were \$1,170,903, an increase of \$347,428 as compared to \$823,475 for the year ended December 31, 2008. The increase in operating expenses for year ended December 31, 2009 is a result of an increase in salaries expense. Sales salaries increased \$221,176 to \$231,536 as compared to \$10,360 for the year ended December 31, 2008. Marketing and administrative salaries increased \$108,651 to \$113,562 for the year ended December 31, 2009 as Data Storage has entered into additional lines of business. Professional fees decreased \$114,967 to \$185,526 for the year ended December 31, 2009. Professional fees for the year ended December 31, 2008 were higher as a result of the merger of Euro Trend, Inc. and Data Storage Corporation.

Interest Expense. Interest expense for the year ended December 31, 2009 increased \$1,123 to \$4,986 from \$3,863 for the year ended December 31, 2008. For the years ended December 31, 2009 and December 31, 2008, interest expense was related to a \$100,000 line of credit which was opened January 31, 2008.

Net Income (Loss). Net loss for the year ended December 31, 2009 was (\$1,045,421) an increase of \$512,256 as compared to net loss of (\$537,959) for the year ended December 31, 2008. The increase in is primarily from an increase in salary expenses for the year ended December 31, 2009

## Liquidity and Capital Resources

The financial statements have been prepared using accounting principles generally accepted in the United States of America applicable for a going concern, which assumes that the Company will realize its assets and discharge its liabilities in the ordinary course of business. The Company has been funded by the CEO and majority shareholder combined with private placements of the company stock. The Company has been successful in raising money as needed. Further it is the intention of management to continue to raise money through stock issuances and to fund the Company on an as needed basis. In 2010 we intend to continue to work to increase our presence in the marketplace through both organic growth and acquisition of data storage service provider's assets.

To the extent we are successful in growing our business, identifying potential acquisition targets and negotiating the terms of such acquisition, and the purchase price includes a cash component, we plan to use our working capital and the proceeds of any financing to finance such acquisition costs. Our opinion concerning our liquidity is based on current information. If this information proves to be inaccurate, or if circumstances change, we may not be able to meet our liquidity needs.

During the year ended December 31, 2009 the company's cash decreased to \$28,160. The Company issued 842,185 shares of Common Stock for a price between \$0.32 and \$0.35 for an aggregate purchase price of \$275,000.

The Company's working capital was (\$169,721) at December 31, 2009, decreasing \$208,530, from \$38,809 at December 31, 2008.

## CRITICAL ACCOUNTING POLICIES

Our financial statements and related public financial information are based on the application of accounting principles generally accepted in the United States ("GAAP"). GAAP requires the use of estimates; assumptions, judgments and subjective interpretations of accounting principles that have an impact on the assets, liabilities, revenue and expense amounts reported. These estimates can also affect supplemental information contained in our external disclosures including information regarding contingencies, risk and financial condition. We believe our use if estimates and underlying accounting assumptions adhere to GAAP and are consistently and conservatively applied. We base our estimates on historical experience and on various other assumptions that we believe to be reasonable under the circumstances. Actual results may differ materially from these estimates under different assumptions or conditions. We continue to monitor significant estimates made during the preparation of our financial statements.

Our significant accounting policies are summarized in Note 1 of our financial statements. While all these significant accounting policies impact our financial condition and results of operations, we view certain of these policies as critical. Policies determined to be critical are those policies that have the most significant impact on our financial statements and require management to use a greater degree of judgment and estimates. Actual results may differ from those estimates. Our management believes that given current facts and circumstances, it is unlikely that applying any other reasonable judgments or estimate methodologies would cause effect on our consolidated results of operations, financial position or liquidity for the periods presented in this report.

Recently Issued and Newly Adopted Accounting Pronouncements

Effective July 1, 2009, the Company adopted the Financial Accounting Standards Board ("FASB") Accounting Standards Codification ("ASC") 105-10, Generally Accepted Accounting Principles – Overall ("ASC 105-10"). ASC 105-10 establishes the FASB Accounting Standards Codification (the "Codification") as the source of authoritative accounting principles recognized by the FASB to be applied by nongovernmental entities in the preparation of financial statements in conformity with U.S. GAAP. Rules and interpretive releases of the SEC under authority of federal securities laws are also sources of authoritative U.S. GAAP for SEC registrants. All guidance contained in the Codification carries an equal level of authority. The Codification superseded all existing non-SEC accounting and reporting standards. All other non-grandfathered, non-SEC accounting literature not included in the Codification is non-authoritative. The FASB will not issue new standards in the form of Statements, FASB Staff Positions or Emerging Issues Task Force Abstracts. Instead, it will issue Accounting Standards Updates ("ASUs"). The FASB will not consider ASUs as authoritative in their own right. ASUs will serve only to update the Codification, provide background information about the guidance and provide the bases for conclusions on the change(s) in the Codification. References made to FASB guidance throughout this document have been updated for the Codification.

Effective April 1, 2009, the Company adopted FASB ASC 820-10-65, Fair Value Measurements and Disclosures – Overall – Transition and Open Effective Date Information ("ASC 820-10-65"). ASC 820-10-65 provides additional guidance for estimating fair value in accordance with ASC 820-10 when the volume and level of activity for an asset or liability have significantly decreased. ASC 820-10-65 also includes guidance on identifying circumstances that indicate a transaction is not orderly. The adoption of ASC 820-10-65 did not have an impact on the Company's consolidated results of operations or financial condition.

Effective April 1, 2009, the Company adopted FASB ASC 825-10-65, Financial Instruments – Overall – Transition and Open Effective Date Information ("ASC 825-10-65"). ASC 825-10-65 amends ASC 825-10 to require disclosures about fair value of financial instruments in interim financial statements as well as in annual financial statements and also amends ASC 270-10 to require those disclosures in all interim financial statements. The adoption of ASC 825-10-65 did not have a material impact on the Company's results of operations or financial condition.

Effective July 1, 2009, the Company adopted FASB ASU No. 2009-05, Fair Value Measurements and Disclosures (Topic 820) ("ASU 2009-05"). ASU 2009-05 provided amendments to ASC 820-10, Fair Value Measurements and Disclosures – Overall, for the fair value measurement of liabilities. ASU 2009-05 provides clarification that in circumstances in which a quoted price in an active market for the identical liability is not available, a reporting entity is required to measure fair value using certain techniques. ASU 2009-05 also clarifies that when estimating the fair value of a liability, a reporting entity is not required to include a separate input or adjustment to other inputs relating to the existence of a restriction that prevents the transfer of a liability. ASU 2009-05 also clarifies that both a quoted price in an active market for the identical liability at the measurement date and the quoted price for the identical liability when traded as an asset in an active market when no adjustments to the quoted price of the asset are required are Level 1 fair value measurements. Adoption of ASU 2009-05 did not have a material impact on the Company's results of operations or financial condition.

In October 2009, the FASB issued ASU 2009-13, Multiple-Deliverable Revenue Arrangements, (amendments to FASB ASC Topic 605, Revenue Recognition) ("ASU 2009-13") and ASU 2009-14, Certain Arrangements That Include Software Elements, (amendments to FASB ASC Topic 985, Software) ("ASU 2009-14"). ASU 2009-13 requires entities to allocate revenue in an arrangement using estimated selling prices of the delivered goods and services based on a selling price hierarchy. The amendments eliminate the residual method of revenue allocation and require revenue to be allocated using the relative selling price method. ASU 2009-14 removes tangible products from the scope of software revenue guidance and provides guidance on determining whether software deliverables in an arrangement that includes a tangible product are covered by the scope of the software revenue guidance. ASU 2009-13 and ASU 2009-14 should be applied on a prospective basis for revenue arrangements entered into or materially modified in fiscal years beginning on or after June 15, 2010, with early adoption permitted. The Company does not expect adoption of ASU 2009-13 or ASU 2009-14 to have a material impact on the Company's results of operations or financial condition.

## OFF BALANCE SHEET TRANSACTIONS

We have no off-balance sheet arrangements.

# ITEM 7A. QUANTITATIVE AND QUALITATIVE DISCLOSURES ABOUT MARKET RISK.

We do not hold any derivative instruments and do not engage in any hedging activities.

# ITEM 8. FINANCIAL STATEMENTS AND SUPPLEMENTARY DATA.

| Index to the Financial Statements   |                   | Page             |
|---|-------------------|------------------|
| Report of Independent Registered Public Accounting Firm   |                   | 10               |
| Consolidated Balance Sheets   |                   | 11               |
| Consolidated Statements of Operations   |                   | 12               |
| Consolidated Statements of Cash Flows   |                   | 13               |
| Consolidated Statements of Stockholders' Equity   |                   |                  |
| Notes to Consolidated Financial Statements  |                   | 15-21            |
|   |                   |                  |
|   | Decemb            |                  |
| ASSETS  | 2009              | 2008             |
| Current Assets:   |                   |                  |
| Cash and cash equivalents   | \$ 28,160         | \$ 289,061       |
| Accounts receivable (less allowance for doubtful accounts of \$26,472 in 200 and \$44,800 in 2008)  | 30,378            | 53,367           |
| Deferred compensation   | 101,160           | -                |
| Prepaid expense   | 21,103            | -                |
| Total Current Assets  | 180,801           | 342,428          |
| Property and Equipment:   |                   |                  |
| Property and equipment  | 1,221,706         | 1,115,984        |
| Less—Accumulated depreciation   | (913,383)         | (793,110)        |
| Net Property and Equipment  | 308,323           | 322,874          |
| Other Assets:   |                   |                  |
| Deferred compensation   | 28,628            | -                |
| Other assets  | 11,760            | 13,469           |
| Intangible Asset – Customer list Employee loan  | 135,931<br>23,000 | 175,528          |
| Total Other Assets  | 199,319           | 23,000           |
| Total Assets  | 688,443           | 877,299          |
| LIABILITIES AND STOCKHOLDERS' EQUITY (DEFICIT)  |                   |                  |
| Current Liabilities:  |                   |                  |
| Accounts payable  | 82,698            | 72,037           |
| Accrued expenses  | 21,267            | 10,063           |
| Credit line payable Due to related party  | 99,970<br>34,718  | 99,970<br>18,000 |
| Due to NovaStor, Inc.   | 34,/18            | 58,509           |
| Dividend payable  | 75,000            | 25,000           |
| Due to officer  |                   | 7,250            |
| Deferred revenue  | 36,869            | 12,790           |
| Total Current Liabilities   | 350,522           | 303,619          |
| Deferred rental obligation  | 28,642            | -                |
| Due to officer  | 379,025           |                  |
| Total Long Term Liabilities   | 407,667           | 202.610          |
| Total Liabilities  Commitments and contingencies  | 758,189           | 303,619          |
| <u> </u>  |                   |                  |
| Stockholders' Equity (Deficit): Preferred Stock, \$.001 par value; 1,401,786  | 1,402             | 1,402            |
| issued and outstanding in 2009 and 2008   | -,.02             |                  |
| Common stock, par value \$0.001; 250,000,000 shares authorized; 13,315,399 and 12,473,214 shares issued and outstanding in 2009 and 2008 respectively | 13,670            | 12,473           |
| Additional paid in capital  | 4,808,558         | 4,352,966        |
| Accumulated deficit   | (4,893,376)       | (3,793,161)      |
| Total Stockholders' Equity (Deficit)  | (69,746)          | 573,680          |
| Total Liabilities and Stockholders' Equity (Deficit)  | <u>\$ 688,443</u> | \$ 877,299       |
|   |                   | \$               |

# DATA STORAGE CORPORATION AND SUBSIDIARY CONSOLIDATED STATEMENTS OF OPERATIONS

|  |    | Year Ended December 31, |    |           |  |
|--|----|-------------------------|----|-----------|--|
|  |    | 2009                    |    | 2008      |  |
| Sales  | \$ | 585,285                 | \$ | 629,675   |  |
| Cost of sales  |    | 459,803                 |    | 346,007   |  |
| Gross Profit   |    | 125,482                 |    | 283,668   |  |
| Selling, general and administrative  | _  | 1,170,903               |    | 823,475   |  |
| Loss from Operations   | _  | (1,045,421)             |    | (539,807) |  |
| Other Income (Expense)   |    |                         |    |           |  |
| Interest income  |    | 192                     |    | 5,711     |  |
| Interest expense   |    | (4,986)                 |    | (3,863)   |  |
| Total Other (Expense)  |    | (4,794)                 |    | 1,848     |  |
| Loss before provision for income taxes   |    | (1,050,215)             |    | (537,959) |  |
| Provision for income taxes   |    | _                       |    | <u>-</u>  |  |
| Net Loss   |    | (1,050,215)             |    | (537,959) |  |
| Preferred Stock Dividend   |    | (50,000)                |    | (25,000)  |  |
| Net Loss Available to Common Stockholders  | \$ | (1,100,215)             | \$ | (562,959) |  |
| Loss per Share – Basic and Diluted   | \$ | (.08)                   | \$ | (0.01)    |  |
| Weighted Average Number of Shares - Basic and Diluted                                  |    | 12,944,647              |    | 4,569,356 |  |
| The accompanying notes are an integral part of these consolidated financial statements |    |                         |    |           |  |

# DATA STORAGE CORPORATION AND SUBSIDIARY CONSOLIDATED STATEMENTS OF CASH FLOWS

|   | Year Ended D    | ecember 31,  |  |  |
|---|-----------------|--------------|--|--|
|   | 2008            | 2007         |  |  |
| Cash Flows from Operating Activities:   |                 |              |  |  |
| Net loss  | \$ (1,050,215)  | \$ (537,959) |  |  |
| Adjustments to reconcile net income to net cash used in operating activities: |                 |              |  |  |
| Depreciation and amortization   | 131,361         | 119,789      |  |  |
| Allowance for doubtful accounts   | (18,058)        | 43,800       |  |  |
| Stock based compensation  | 51,902          | 51,823       |  |  |
| Changes in Assets and Liabilities:  | 41.045          | (62.202)     |  |  |
| Accounts receivable   | 41,047          | (62,282)     |  |  |
| Employee loan   | 1.700           | (5,000)      |  |  |
| Other assets  | 1,708           | (13,469)     |  |  |
| Accounts payable  | 10,661          | 24,229       |  |  |
| Accrued expenses  | 11,204          | 8,278        |  |  |
| Prepaid expenses  | (21,103)        | 12.700       |  |  |
| Deferred revenue  | 24,079          | 12,790       |  |  |
| Deferred rent   | 28,642          | 10.000       |  |  |
| Due to related party  | 16,718          | 18,000       |  |  |
| Net Cash Used in Operating Activities   | (772,054)       | (340,001)    |  |  |
| Cash Flows from Investing Activities:   |                 |              |  |  |
| Cash paid for equipment   | (105,722)       | (63,868)     |  |  |
| Cash paid for customer list   | (30,000)        | (117,019)    |  |  |
| Net Cash Used in Investing Activities   | (135,722)       | (180,887)    |  |  |
| ·   |                 |              |  |  |
| Cash Flows from Financing Activities:   |                 |              |  |  |
| Advances from credit line   | -               | 99,970       |  |  |
| Advances from officer   | 371,775         | 7,250        |  |  |
| Cash paid in connection with reverse merger                                   | -               | (635,074)    |  |  |
| Options exercised   | 100             | -            |  |  |
| Proceeds from the issuance of common stock                                    | 275,000         | 1,300,000    |  |  |
| Net Cash Provided by Financing Activities                                     | 646,875         | 772,146      |  |  |
|   |                 |              |  |  |
| Increase in Cash and Cash Equivalents   | (260,901)       | 251,258      |  |  |
| Cash and Cash Equivalents, Beginning of Year                                  | 289,061         | 37,803       |  |  |
| 1 , 5   |                 |              |  |  |
| Cash and Cash Equivalents, End of Year  | \$ 28,160       | \$ 289,061   |  |  |
|   |                 |              |  |  |
| Supplemental Disclosure of Cash Flow Information:                             |                 |              |  |  |
|   | Ø 4.00 <i>C</i> | ¢ 2.972      |  |  |
| Cash paid for interest  | \$ 4,986        | \$ 3,863     |  |  |
| Cash paid for income taxes  | \$ -            | \$ -         |  |  |
| cush paid for income taxes  |                 |              |  |  |
| Noncash Investing and Financing Activities:                                   |                 |              |  |  |
| A constant Charles and Charle Dividend  | \$ 50,000       | \$ 25,000    |  |  |
| Accrual of Preferred Stock Dividend   | Ψ 30,000        | 23,000       |  |  |
| Due to Novastor, Inc. for purchase of customer list                           | <u>\$</u>       | \$ 58,509    |  |  |
|   | \$ -            | \$ 1,836,097 |  |  |
| Conversion of officer debt for common stock                                   | 3               | φ 1,830,097  |  |  |

# DATA STORAGE CORPORATION AND SUBSIDIARY CONSOLIDATED STATEMENTS OF STOCKHOLDERS' EQUITY

|                           | Preferred S  | Stock  | Common Stock |          | Additional<br>Paid-in | Accumulated | cumulated   |  |  |
|---------------------------|--------------|--------|--------------|----------|-----------------------|-------------|-------------|--|--|
| _                         | Shares       | Amount | Shares       | Amount   | Capital               | Deficit     | Total       |  |  |
| Balance January 1, 2008   | -            | -      | 28,359       | 28       | 1,813,966             | (3,230,202) | (1,416,208) |  |  |
| Preferred stock issued    |              |        |              |          |                       |             |             |  |  |
| in private placement      | 51,465       | 51     | -            | -        | 499,949               | -           | 500,000     |  |  |
| Common stock issued       |              |        |              |          |                       |             |             |  |  |
| in private placement      | -            | -      | 92,878       | 93       | 799,907               | -           | 800,000     |  |  |
| Officer Debt Conversion   | -            | -      | 317,690      | 318      | 1,835,779             | -           | 1,836,097   |  |  |
| Effect of reverse merger  |              |        |              |          |                       |             |             |  |  |
| and recapitalization      | 1,350,321    | 1,351  | 12,034,287   | 12,034   | (648,458)             | -           | (635,073)   |  |  |
| Stock based compensation  | -            | -      | -            | -        | 51,823                | -           | 51,823      |  |  |
| Net loss                  | -            | -      | -            | -        | -                     | (537,959)   | (537,959)   |  |  |
| Preferred Stock Dividend  | <u>-</u>     |        | -            | <u>-</u> | -                     | (25,000)    | (25,000)    |  |  |
| Balance December 31, 2008 | 1,401,786    | 1,402  | 12,473,214   | 12,473   | 4,352,966             | (3,793,161) | 573,680     |  |  |
| Common stock issued       |              |        |              |          |                       |             |             |  |  |
| in private placement      | <del>-</del> | -      | 842,185      | 842      | 274,158               | -           | 275,000     |  |  |
| Stock based compensation  | -            | -      | -            | 350      | 181,339               | -           | 181,339     |  |  |
| Stock options exercised   |              |        |              | 5        | 95                    |             | 100         |  |  |
| Net loss                  | -            | -      | -            | -        | -                     | (1,050,215) | (1,050,215) |  |  |
| Preferred Stock Dividend  | -            | -      | -            | -        | -                     | (50,000)    | (50,000)    |  |  |
| Balance December 31, 2009 | 1,401,786    | 1,402  | 13,315,399   | 13,670   | 4,808,558             | (4,893,376) | (70,096)    |  |  |

## DATA STORAGE CORPORATION AND SUBSIDIARY

## NOTES TO CONSOLIDATED FINANCIAL STATEMENTS

YEARS ENDED DECEMBER 31, 2009 AND 2008

#### Note 1 Basis of presentation, organization and other matters

On October 20, 2008, Euro Trend Inc. ("Euro Trend") acquired all of the outstanding capital stock of Data Storage Corporation ("Data Storage"). Data Storage became a wholly owned subsidiary of Euro Trend. On January 6, 2009 Euro Trend, Inc. filed with the state of Nevada changing its name to Data Storage Corporation. The business of Data Storage was the only business of Euro Trend after the acquisition.

Data Storage Corporation was incorporated in Delaware on August 29, 2001. Data Storage Corporation is a provider of data backup services. The Company specializes in secure disk-to-disk data backup and restoration solutions for disaster recovery, business continuity, and regulatory compliance.

Data Storage Corporation derives its revenues from the sale of solutions that provide businesses protection of critical electronic data. Primarily, these services consist of email storage and compliance solutions; off site data back up; continuous data protection; data duplication; high availability replication, virtual tape libraries for disaster recovery and business continuity and equipment sales. The Company has Data Centers in Westbury, New York and maintains equipment under a strategic alliance with Broadsmart a Voip company in Fort Lauderdale, Florida to provide redundant data protection.

# Liquidity

The financial statements have been prepared using accounting principles generally accepted in the United States of America applicable for a going concern, which assumes that the Company will realize its assets and discharge its liabilities in the ordinary course of business. For the year ended December 31, 2009, the Company has generated revenues of \$585,285 but has incurred a net loss of \$1,050,215. Its ability to continue as a going concern is dependent upon achieving sales growth, reduction of operation expenses and ability of the Company to obtain the necessary financing to meet its obligations and pay its liabilities arising from normal business operations when they come due, and upon profitable operations. The Company has been funded by the CEO and majority shareholder since inception. It is the intention of Charles Piluso to continue to fund the Company on an as needed basis.

# Stock Based Compensation

The Company follows the requirements of FASB ASC 718-10-10, Share Based Payments with regard to stock-based compensation issued to employees. The Company has various employment agreements and consulting arrangements that call for stock to be awarded to the employees and consultants at various times as compensation and periodic bonuses. The expense for this stock based compensation is equal to the fair value of the stock that was determined by using the most recent private placement price on the day the stock was awarded multiplied by the number of shares awarded.

# Recently Issued and Newly Adopted Accounting Pronouncements

Effective July 1, 2009, the Company adopted the Financial Accounting Standards Board ("FASB") Accounting Standards Codification ("ASC") 105-10, Generally Accepted Accounting Principles – Overall ("ASC 105-10"). ASC 105-10 establishes the FASB Accounting Standards Codification (the "Codification") as the source of authoritative accounting principles recognized by the FASB to be applied by nongovernmental entities in the preparation of financial statements in conformity with U.S. GAAP. Rules and interpretive releases of the SEC under authority of federal securities laws are also sources of authoritative U.S. GAAP for SEC registrants. All guidance contained in the Codification carries an equal level of authority. The Codification superseded all existing non-SEC accounting and reporting standards. All other non-grandfathered, non-SEC accounting literature not included in the Codification is non-authoritative. The FASB will not issue new standards in the form of Statements, FASB Staff Positions or Emerging Issues Task Force Abstracts. Instead, it will issue Accounting Standards Updates ("ASUs"). The FASB will not consider ASUs as authoritative in their own right. ASUs will serve only to update the Codification, provide background information about the guidance and provide the bases for conclusions on the change(s) in the Codification. References made to FASB guidance throughout this document have been updated for the Codification.

Effective April 1, 2009, the Company adopted FASB ASC 820-10-65, Fair Value Measurements and Disclosures – Overall – Transition and Open Effective Date Information ("ASC 820-10-65"). ASC 820-10-65 provides additional guidance for estimating fair value in accordance with ASC 820-10 when the volume and level of activity for an asset or liability have significantly decreased. ASC 820-10-65 also includes guidance on identifying circumstances that indicate a transaction is not orderly. The adoption of ASC 820-10-65 did not have an impact on the Company's consolidated results of operations or financial condition.

Effective April 1, 2009, the Company adopted FASB ASC 825-10-65, Financial Instruments – Overall – Transition and Open Effective Date Information ("ASC 825-10-65"). ASC 825-10-65 amends ASC 825-10 to require disclosures about fair value of financial instruments in interim financial statements as well as in annual financial statements and also amends ASC 270-10 to require those disclosures in all interim financial statements. The adoption of ASC 825-10-65 did not have a material impact on the Company's results of operations or financial condition.

Effective April 1, 2009, the Company adopted FASB ASC 855-10, Subsequent Events – Overall ("ASC 855-10"). ASC 855-10 establishes general standards of accounting for and disclosure of events that occur after the balance sheet date but before financial statements are issued or are available to be issued. It requires the disclosure of the date through which an entity has evaluated subsequent events and the basis for that date – that is, whether that date represents the date the financial statements were issued or were available to be issued. This disclosure should alert all users of financial statements that an entity has not evaluated subsequent events after that date in the set of financial statements being presented. Adoption of ASC 855-10 did not have a material impact on the Company's results of operations or financial condition.

Effective July 1, 2009, the Company adopted FASB ASU No. 2009-05, Fair Value Measurements and Disclosures (Topic 820) ("ASU 2009-05"). ASU 2009-05 provided amendments to ASC 820-10, Fair Value Measurements and Disclosures – Overall, for the fair value measurement of liabilities. ASU 2009-05 provides clarification that in circumstances in which a quoted price in an active market for the identical liability is not available, a reporting entity is required to measure fair value using certain techniques. ASU 2009-05 also clarifies that when estimating the fair value of a liability, a reporting entity is not required to include a separate input or adjustment to other inputs relating to the existence of a restriction that prevents the transfer of a liability. ASU 2009-05 also clarifies that both a quoted price in an active market for the identical liability at the measurement date and the quoted price for the identical liability when traded as an asset in an active market when no adjustments to the quoted price of the asset are required are Level 1 fair value measurements. Adoption of ASU 2009-05 did not have a material impact on the Company's results of operations or financial condition.

In October 2009, the FASB issued ASU 2009-13, Multiple-Deliverable Revenue Arrangements, (amendments to FASB ASC Topic 605, Revenue Recognition) ("ASU 2009-13") and ASU 2009-14, Certain Arrangements That Include Software Elements, (amendments to FASB ASC Topic 985, Software) ("ASU 2009-14"). ASU 2009-13 requires entities to allocate revenue in an arrangement using estimated selling prices of the delivered goods and services based on a selling price hierarchy. The amendments eliminate the residual method of revenue allocation and require revenue to be allocated using the relative selling price method. ASU 2009-14 removes tangible products from the scope of software revenue guidance and provides guidance on determining whether software deliverables in an arrangement that includes a tangible product are covered by the scope of the software revenue guidance. ASU 2009-13 and ASU 2009-14 should be applied on a prospective basis for revenue arrangements entered into or materially modified in fiscal years beginning on or after June 15, 2010, with early adoption permitted. The Company does not expect adoption of ASU 2009-13 or ASU 2009-14 to have a material impact on the Company's results of operations or financial condition.

Note 2 Summary of Significant Accounting Policies

Cash, cash equivalents and short-term investments

The Company considers all highly liquid investments with an original maturity or remaining maturity at the time of purchase, of three months or less to be cash equivalents.

Concentration of credit risk and other risks and uncertainties

Financial instruments and assets subjecting the Company to concentration of credit risk consist primarily of cash and cash equivalents, short-term investments and trade accounts receivable. The Company's cash and cash equivalents are maintained at major U.S. financial institutions. Deposits in these institutions may exceed the amount of insurance provided on such deposits.

The Company's customers are primarily concentrated in the United States. The Company performs ongoing credit evaluations and establishes an allowance for doubtful accounts based upon factors surrounding the credit risk of customers, historical trends and other information.

The Company provides credit in the normal course of business. The Company performs ongoing credit evaluations of its customers and maintains allowances for doubtful accounts on factors surrounding the credit risk of specific customers, historical trends, and other information.

For the years ended December 31, 2009 and 2008 the company had two customers that represented approximately 21% and 22% of sales, respectively Accounts Receivable/Allowance for Doubtful Accounts

The Company sells its services to customers on an open credit basis. Accounts receivable are uncollateralized, non-interest-bearing customer obligations. Accounts receivables are due within 30 days. The allowance for doubtful accounts reflects the estimated accounts receivable that will not be collected due to credit losses and allowances. Provisions for estimated uncollectible accounts receivable are made for individual accounts based upon specific facts and circumstances including criteria such as their age, amount, and customer standing. Provisions are also made for other accounts receivable not specifically reviewed based upon historical experience.

## Property and Equipment

Property and equipment is recorded at cost and depreciated over their estimated useful lives or the term of the lease using the straight-line method for financial statement purposes. Estimated useful lives in years for depreciation are 5 to 7 years for property and equipment. Additions, betterments and replacements are capitalized, while expenditures for repairs and maintenance are charged to operations when incurred. As units of property are sold or retired, the related cost and accumulated depreciation are removed from the accounts, and any resulting gain or loss is recognized in income.

# Income Taxes

Deferred tax assets and liabilities are recognized for the future tax consequences attributable to differences between the financial statement carrying amounts of existing assets and liabilities and their respective tax bases and operating loss and tax credit carry forwards. Deferred tax assets and liabilities are measured using enacted tax rates expected to apply to taxable income in the years in which those temporary differences are expected to be recovered or settled. The effect on deferred tax assets and liabilities of a change in tax rates is recognized in income in the period that includes the enactment date. At December 31, 2009, the Company had a full valuation allowance against its deferred tax assets.

# Estimated Fair Value of Financial Instruments

The Company's financial instruments include cash, accounts receivable, accounts payable, line of credit and due to related parties. Management believes the estimated fair value these accounts at December 31, 2009 approximate their carrying value as reflected in the balance sheets due to the short-term nature of these instruments or the use of market interest rates for debt instruments.

#### Use of Estimates

The preparation of financial statements in conformity with U.S. generally accepted accounting principles requires management to make estimates and assumptions that affect the reported amounts of assets and liabilities and disclosure of contingent assets and liabilities at the date of the financial statements and the reported amounts of revenue and expenses during the reporting period. Actual results could differ from these estimates.

#### Revenue Recognition

The Company's revenues consist principally of storage revenues. Storage revenues consist of monthly charges related to the storage of materials or data (generally on a per unit basis). Sales are generally recorded in the month the service is provided. For customers who are billed on an annual basis, deferred revenue is recorded and amortized over the life of the contract.

# Advertising Costs

The Company expenses the costs associated with advertising as they are incurred. The Company incurred \$30,399 and \$32,477 for advertising costs for the years ended December 31, 2009 and 2008, respectively.

# Net Income (Loss) per Common Share

In accordance with FASB ASC 260-10-5 Earnings Per Share, basic income (loss) per share is computed by dividing net income (loss) by the weighted average number of shares of common stock outstanding during the period. Diluted earnings per share is computed by dividing net income (loss) adjusted for income or loss that would result from the assumed conversion of potential common shares from contracts that may be settled in stock or cash by the weighted average number of shares of common stock, common stock equivalents and potentially dilutive securities outstanding during each period. The inclusion of the potential common shares to be issued have an anti-dilutive effect on diluted loss per share because under the treasury stock method the average market price of the Company's common stock was less than the exercise prices of the warrants, and therefore they are not included in the calculation. Potentially dilutive securities at December 31, 2009 include 30,204 warrants and 2,929,432 options.

# Note 3 Property and Equipment

Property and equipment, at cost, consist of the following:

|                                | December 31,  |    |           |  |
|--------------------------------|---------------|----|-----------|--|
|                                | 2009          |    | 2008      |  |
|                                | \$<br>838,912 | \$ | 766,646   |  |
| Website and software           | 166,933       |    | 150,208   |  |
| Furniture and fixtures         | 22,837        |    | 22,837    |  |
| Computer hardware and software | 81794         |    | 75,498    |  |
| Data Center                    | 111,230       |    | 100,795   |  |
|                                | 1,221,706     |    | 1,115,984 |  |
| Less: Accumulated depreciation | <br>913,383   |    | 793,110   |  |
| Net property and equipment     | \$<br>308,323 | \$ | 322,874   |  |

Depreciation expense for the years ended December 31, 2009 and 2008 was \$131,361 and \$119,789, respectively.

# Note 4 Intangible Asset - Customer list

Costs incurred in connection with obtaining customer lists have been capitalized and are being amortized using the straight line method over a fifteen year life. The Company's intangible assets consisted of the following at December 31, 2009 and 2008:

|                          | <br>2009      | 2008          |
|--------------------------|---------------|---------------|
| Customer lists           | \$<br>257,098 | \$<br>285,607 |
| Accumulated amortization | <br>(121,167) | <br>(110,079) |
| Net Cost                 | \$<br>135,931 | \$<br>175,528 |

On September 4, 2009 an agreement was entered into whereby both parties to the NovaStor asset acquisition agreed to reduce the purchase price based upon the results of subsequent customer revenue. The final purchase price was reduced by \$28,509.

Amortization expense for the year ended December 31, 2009 and 2008 were \$14,186 and \$443 respectively

Amortization of the intangible assets for the next five years are as follows:

| Years Ending December 31, | Amount      |
|---------------------------|-------------|
| 2009                      | \$<br>9,859 |
| 2010                      | \$<br>9,859 |
| 2011                      | \$<br>9,859 |
| 2012                      | \$<br>9,859 |
| 2013                      | \$<br>9,859 |

#### Note 5 Commitments and Contingencies

#### Revolving Credit Facility

On January 31, 2008 the Company entered into a revolving credit line with a bank. The credit facility provides for \$100,000 at prime plus .5%, 3.75% at December 31, 2009, and is secured by all assets of the Company and personally guaranteed by the Company's principal shareholder. As of December 31, 2009, the Company owed \$99,970 under this agreement.

#### Operating Leases

On July 1, 2009 the Company entered into an operating lease for it headquarters operations. Future minimum rental payments are as follows:

| Year Ending December 31, |               |
|--------------------------|---------------|
| 2010                     | \$<br>70,560  |
| 2011                     | 72,677        |
| 2012                     | 74,857        |
| 2013                     | 77,103        |
| 2014                     | <br>79,416    |
|                          | \$<br>374,613 |
|                          |               |

Rent expense for the years ended December 31, 2009 and December 31, 2008 was \$56,301 and \$27,636 respectively.

#### Note 6 Stockholders' Equity

On January 7, 2009, our stockholders approved a one-for-seven reverse stock split, which became effective on January 27, 2009. All references to share and per-share data for all periods presented in this report have been adjusted to give effect to this reverse split.

The Company entered into three stock purchase agreements on May 26, 2009 for a total of 316,350 shares for an aggregate price of \$100,000

On July 9, 2009 the Company entered into a stock purchase agreement with an existing shareholder for 237,263 shares for \$75,000.

On August 12, 2009 the Company entered into a stock purchase agreement for 288,572 shares of common stock for \$100,000.

#### Capital Stock

The Company has 260,000,000 shares of capital stock authorized, consisting of 250,000,000 shares of Common Stock, par value \$0.001, 10,000,000 shares of Series A Preferred Stock, par value \$0.001 per share.

# Common Stock Options

During the year ended December 31, 2009 the Company issued 254,142 common stock options to two employees and 169,428 common stock options to an outside contractor.

A summary of the Company's option activity and related information follows:

|   | Number of<br>Shares Under<br>Option | Range of<br>Option Price<br>Per Share |       | hted Average<br>ercise Price |
|---|-------------------------------------|---------------------------------------|-------|------------------------------|
| Balance at January 1, 2008                  | -0-                                 | \$ -0                                 | )- \$ | -0-                          |
| Granted                                     | 2,505,864                           | 0.1                                   | 4     | 0.14                         |
| Exercised                                   | -0-                                 | -(                                    | )-    | -0-                          |
| Cancelled                                   | 0-                                  | -(                                    | )-    | -0-                          |
| Balance at December 31, 2008                | 2,505,864                           | \$ 0.1                                | 4 \$  | 0.14                         |
| Granted                                     | 423,570                             | 0.2                                   | 9     | 0.29                         |
| Exercised                                   | 5,000                               | -(                                    | )-    | -0-                          |
| Cancelled                                   | -0-                                 | (                                     | )-    | -0-                          |
| Balance at December 31, 2009                | 2,924,434                           | \$ 0.1                                | 6 \$  | 0.16                         |
| Vested and exercisable at December 31, 2009 | 2,578,518                           | \$ 0.1                                | 6 \$  | 0.16                         |
|   |                                     |                                       |       |                              |

Share-based compensation expense for options totaling \$21,277 and \$44,000 was recognized in our results for the years ended December 31, 2009 and 2008, respectively is based on awards vested. The options were valued at the grant date at \$116,058.

The valuation methodology used to determine the fair value of the warrants issued during the year was the Black-Scholes option-pricing model, an acceptable model in accordance with ASC 718-10-10, Share Based Payments. The Black-Scholes model requires the use of a number of assumptions including volatility of the stock price, the average risk-free interest rate, and the weighted average expected life of the warrants.

The risk-free interest rate assumption is based upon observed interest rates on zero coupon U.S. Treasury bonds whose maturity period is appropriate for the term of the Warrants and is calculated by using the average daily historical stock prices through the day preceding the grant date.

Estimated volatility is a measure of the amount by which the Company's stock price is expected to fluctuate each year during the expected life of the award. The Company's estimated volatility is an average of the historical volatility of peer entities whose stock prices were publicly available. The Company's calculation of estimated volatility is based on historical stock prices of these peer entities over a period equal to the expected life of the awards. The Company uses the historical volatility of peer entities due to the lack of sufficient historical data of its stock price.

The weighted average fair value of options granted and the assumptions used in the Black-Scholes model during the nine months ended September 30, 2009 are set forth in the table below.

|  | <br>2009   |
|--|------------|
| Weighted average fair value of options granted | \$<br>0.29 |
| Risk-free interest rate                        | 3.07%      |
| Volatility                                     | 85%        |
| Expected life (years)                          | 10         |
| Dividend yield                                 | 0.00%      |

As of December 31, 2009, there was approximately \$38,000 of total unrecognized compensation expense related to unvested employee options granted under the Company's share based compensation plans that is expected to be recognized over a weighted average period of approximately 4.5 years.

#### Preferred Stock

#### Liquidation preference

Upon any liquidation, dissolution, or winding up of the Corporation, whether voluntary or involuntary, before any distribution or payment shall be made to the holders of any Common Stock, the holders of Series A Preferred Stock shall be entitled to be paid out of the assets of the Corporation legally available for distribution to stockholders, for each share of Series A Preferred Stock held by such holder, an amount per share of Series A Preferred Stock equal to the Original Issue Price for such share of Series A Preferred Stock plus all accrued and unpaid dividends on such share of Series A Preferred Stock as of the date of the Liquidation Event.

#### Conversion

The number of shares of Common Stock to which a share of Series A Preferred Stock may be converted shall be the product obtained by dividing the Original Issue Price of such share of Series A Preferred Stock by the then-effective Conversion Price (as defined below) for such share of Series A Preferred Stock. The conversion price for the Series A Preferred Stock shall initially be equal to \$1.39 and shall be adjusted from time to time.

#### Voting

Each holder of shares of Series A Preferred Stock shall be entitled to the number of votes, upon any meeting of the stockholders of the Corporation (or action taken by written consent in lieu of any such meeting) equal to the number of shares of Class B Common Stock into which such shares of Series A Preferred Stock could be converted

#### Dividends

Each share of Series A Preferred Stock, in preference to the holders of all Common Stock (as defined below), shall entitle its holder to receive, but only out of funds that are legally available therefore, cash dividends at the rate of ten percent (10%) per annum from the Original Issue Date on the Original Issue Price for such share of Series A Preferred Stock, compounding annually unless paid by the Corporation.

#### Stock Issuances

During the year ended December 31, 2008, the Company issued 317,690 shares of the Common Stock in exchange for \$1,836,097 of debt due to the Chief Executive Officer of the Company.

During the year ended December 31, 2009, 842,185 shares of Common Stock were issued in private placement for an aggregate of \$275,000.

During the year ended December 31, 2009 350,000 shares of Common Stock were issued in connection with a consulting agreement. The shares were valued at \$122,500.

#### Common Stock Warrants

On October 28, 2008 the Company issued warrants to purchase 30,204 shares of its common stock at \$0.28 to consultants in exchange for services.

A summary of the Company's warrants activity and related information follows:

|                              | Number of<br>Shares Under<br>Warrant | Range of<br>Warrant Price<br>Per Share | Weighted Average Exercise Price |
|------------------------------|--------------------------------------|--|---------------------------------|
| Balance at January 1, 2008   | -0-                                  | -0-                                    | -0-                             |
| Granted                      | 30,204                               | 0.28                                   | 0.28                            |
| Exercised                    | -0-                                  | -0-                                    | -0-                             |
| Cancelled                    | -0-                                  | -0-                                    | -0-                             |
| Balance at December 31, 2008 | 30,204                               | \$ 0.28                                | \$ 0.28                         |
| Granted                      | -0-                                  | -0-                                    | -0-                             |
| Exercised                    | -0-                                  | -0-                                    | -0-                             |
| Cancelled                    | -0-                                  | -0-                                    | -0-                             |
| Balance at December 31, 2009 | 30,204                               | \$ 0.28                                | \$ 0.28                         |

The valuation methodology used to determine the fair value of the warrants issued during the year was the Black-Scholes option-pricing model, an acceptable model in accordance with FASB ASC 718-10-10, Share Based Payments. The Black-Scholes model requires the use of a number of assumptions including volatility of the stock price, the weighted average risk-free interest rate, and the weighted average expected life of the warrants.

The risk-free interest rate assumption is based upon observed interest rates on zero coupon U.S. Treasury bonds whose maturity period is appropriate for the term of the Warrants and is calculated by using the average daily historical stock prices through the day preceding the grant date.

Estimated volatility is a measure of the amount by which the Company's stock price is expected to fluctuate each year during the expected life of the award. The Company's estimated volatility is an average of the historical volatility of peer entities whose stock prices were publicly available. The Company's calculation of estimated volatility is based on historical stock prices of these peer entities over a period equal to the expected life of the awards. The Company uses the historical volatility of peer entities due to the lack of sufficient historical data of its stock price.

Share-based compensation expense for warrants totaling \$7,823 were recognized in our results for the years ended December 31, 2008 is based on awards vested and the Company estimated no forfeitures. FASB ASC 718-10-10 requires forfeitures to be estimated at the time of grant and revised in subsequent periods if actual forfeitures differ from the estimates.

The weighted average fair value of warrants granted and the assumptions used in the Black-Scholes model during the year ended December 31, 2009 are set forth in the table below.

|   | <br>2008   |
|---|------------|
| Weighted average fair value of warrants granted | \$<br>0.28 |
| Risk-free interest rate                         | 2.82%      |
| Volatility                                      | 100%       |
| Expected life (years)                           | 5          |
| Dividend yield                                  | 0.00%      |

There we no warrants issued during 2009.

#### Note 7 Related Party Transactions

Due to related party represents 2009 rent accrued to a partnership controlled by the Chief Executive Officer of the company for the New York Data Center. The rent expense for the data center is \$1,500 per month.

On July 7, 2008 the Chief Executive Officer of Data Storage Corporation converted debt of \$1,836,097 in exchange for 317,690 shares of common stock.

#### Note 8 Income Taxes

The components of the provision (benefit) for income taxes are as follows:

|                                  | Years Ended December 31, |           |      |           |
|----------------------------------|--------------------------|-----------|------|-----------|
|                                  | 2009                     |           | 2008 |           |
| CURRENT                          |                          |           |      |           |
| Federal                          | \$                       | -0-       | \$   | -0-       |
| State                            |                          | -0-       |      | -0-       |
| Total current tax provision      |                          | -0-       |      | -0-       |
|                                  |                          |           |      |           |
| DEFERRED                         |                          |           |      |           |
| Federal                          |                          | -0-       |      | -0-       |
| State                            |                          | -0-       |      | -0-       |
| Total deferred tax benefit       |                          | -0-       |      | -0-       |
| Total tax provision (benefit)    | \$                       | -0-       | \$   | -0-       |
|                                  |                          |           |      |           |
| Temporary differences:           |                          |           |      |           |
|                                  |                          |           |      |           |
| Deferred Tax Assets:             |                          |           |      |           |
|                                  |                          |           |      |           |
| Net operating loss carry-forward | \$                       | (554,286) | \$   | (146,450) |
| Less: valuation allowance        |                          | 554,286   |      | 146,450   |
| Deferred tax assets              |                          | -0-       |      | -0-       |
| Deferred tax liabilities         |                          | -0-       |      | -0-       |
|                                  |                          |           |      |           |
| Net deferred tax asset           | \$                       | -0-       | \$   | -0-       |
|                                  |                          |           |      |           |

The Company had federal and state net operating tax loss carry-forwards of approximately \$1,385,715 and \$366,125, respectively as of December 31, 2009. The tax loss carry-forwards are available to offset future taxable income with the federal and state carry-forwards beginning to expire in 2028.

In 2009, net deferred tax assets did not change due to the full allowance. The Gross amount of the asset is entirely due to the Net operating loss carry forward. The realization of the tax benefits is subject to the sufficiency of taxable income in future years. The combined deferred tax assets represent the amounts expected to be realized before expiration.

The Company periodically assesses the likelihood that it will be able to recover its deferred tax assets. The Company considers all available evidence, both positive and negative, including historical levels of income, expectations and risks associated with estimates of future taxable income and ongoing prudent and feasible profits. As a result of this analysis of all available evidence, both positive and negative, the Company concluded that it is more likely than not that its net deferred tax assets will ultimately not be recovered and, accordingly, a valuation allowance was recorded as of December 31, 2009.

The difference between the expected income tax expense (benefit) and the actual tax expense (benefit) computed by using the Federal statutory rate of 34% is as follows:

|   | Year Ended December 31, |           |    |           |
|---|-------------------------|-----------|----|-----------|
|   |                         | 2009      | _  | 2008      |
|   |                         |           |    |           |
| Expected income tax benefit (loss) at statutory rate of 34% | \$                      | 346,661   | \$ | 124,483   |
| State and local tax benefit, net of federal                 |                         | 61,175    |    | 21,967    |
| Change in valuation account                                 |                         | (407,836) | _  | (146,450) |
|   |                         |           |    |           |
| Income tax expense (benefit)                                | \$                      | -0-       | \$ | -0-       |

#### Note 9 Subsequent Events

On February 11, 2010, Data Storage Corporation (the "Company") and SafeData, LLC, a Delaware Limited Liability Company ("SafeData") entered into a term sheet (the "Term Sheet"); setting forth the Company's acquisition of certain assets of SafeData.

Pursuant to the Term Sheet, the Company has agreed, subject to a satisfactory due diligence review, to acquire certain assets of SafeData in an asset purchase transaction. The purchase price of the assets of SafeData is \$3,000,000 payable in the following manner (i) \$2,500,000 in cash and \$500,000 in the Company's common stock based on a per share price of \$0.50. A portion of the cash payment equal to \$1,800,000 would be payable upon the closing of the transaction; (ii) \$700,000 shall be paid by the Company on the one year anniversary of the closing based on certain renewal rates related to the acquired business. The closing of the transaction is expected to occur within 75 days of the signing of the Term Sheet.

On March 2, 2010, Data Storage Corporation (the "Company") and United Telecomp, LLC, a New Jersey Limited Liability Company ("United Telecomp") entered into a Joint Venture- Strategic Alliance Agreement (the "Agreement").

Pursuant to the Agreement, the Company and United Telecomp will acquire and hold business interest in common as it relates to certain technical solution provided by United Telecomp including Sharepoint design and installation, cable plant design and fiber installation and virtualization design and installation. The Company will provide client for the venture, data storage backup and recovery for United Telecomp clients and other technology related services. The Company and United Telecomp will share any profits equally

#### ITEM 9. CHANGES IN AND DISAGREEMENTS WITH ACCOUNTANTS ON ACCOUNTING AND FINANCIAL DISCLOSURE

At no time have there been any disagreements with our accountants regarding any matter of accounting principles or practices, financial statement disclosure, or auditing scope or procedure.

#### ITEM 9A. CONTROLS AND PROCEDURES

# **Evaluation of disclosure controls and procedures**

Under the supervision and with the participation of our management, including our principal executive officer and principal financial officer, we conducted an evaluation of our disclosure controls and procedures, as such term is defined under Rule 13a-15(e) and Rule 15d-15(e) promulgated under the Securities Exchange Act of 1934, as amended (Exchange Act), as of December 31, 2009. Based on this evaluation, our principal executive officer and principal financial officers have concluded that our disclosure controls and procedures are not effective to ensure that information required to be disclosed by us in the reports we file or submit under the Exchange Act is recorded, processed, summarized, and reported within the time periods specified in the Securities and Exchange Commission's rules based on the material weakness described below:

#### MANAGEMENT'S REPORT ON INTERNAL CONTROL OVER FINANCIAL REPORTING

Management of the Company is responsible for establishing and maintaining effective internal control over financial reporting as defined in Rule 13a-15(f) under the Exchange Act. The Company's internal control over financial reporting is designed to provide reasonable assurance to the Company's management and Board of Directors regarding the preparation and fair presentation of published financial statements in accordance with United State's generally accepted accounting principles (US GAAP), including those policies and procedures that: (i) pertain to the maintenance of records that, in reasonable detail, accurately and fairly reflect the transactions and dispositions of the assets of the company, (ii) provide reasonable assurance that transactions are recorded as necessary to permit preparation of financial statements in accordance with US GAAP and that receipts and expenditures are being made only in accordance with authorizations of management and directors of the company, and (iii) provide reasonable assurance regarding prevention or timely detection of unauthorized acquisition, use, or disposition of the company's assets that could have a material effect on the financial statements.

Management conducted an evaluation of the effectiveness of internal control over financial reporting based on the framework in Internal Control—Integrated Framework issued by the Committee of Sponsoring Organizations of the Treadway Commission. Management's assessment included an evaluation of the design of our internal control over financial reporting and testing of the operational effectiveness of our internal control over financial reporting. Based on this evaluation, management has determined that as of December 31, 2009, there were material weaknesses in our internal control over financial reporting. The material weaknesses identified during management's assessment were (i) a lack of sufficient internal accounting expertise to provide reasonable assurance that our financial statements and notes thereto, are prepared in accordance with generally accepted accounting principles (GAAP) and (ii) a lack of segregation of duties to ensure adequate review of financial statement preparation. In light of these material weaknesses, management has concluded that, as of December 31, 2009, we did not maintain effective internal control over financial reporting. As defined by the Public Company Accounting Oversight Board Auditing Standard No. 5, a material weakness is a deficiency or a combination of deficiencies, such that there is a reasonable possibility that a material misstatement of the annual or interim financial statements will not be prevented or detected. In order to ensure the effectiveness of our disclosure controls in the future we intend on adding financial staff resources to our accounting and finance department.

Because of its inherent limitations, internal control over financial reporting may not prevent or detect misstatements. Therefore, even those systems determined to be effective can provide only reasonable assurance with respect to financial statement preparation and presentation.

This annual report does not include an attestation report of the Company's registered public accounting firm regarding internal control over financial reporting. Management's report was not subject to attestation by our registered public accounting firm pursuant to temporary rules of the Securities and Exchange Commission that permit the Company to provide only management's report in this Annual Report.

# **PART III**

# ITEM 10. DIRECTORS, EXECUTIVE OFFICERS, PROMOTERS AND CONTROL PERSONS: COMPLIANCE WITH SECTION 16(A) OF THE EXCHANGE ACT

The following table sets forth the names, ages, and positions of our new executive officers and directors as of the December 31, 2009. Executive officers are elected annually by our Board of Directors. Each executive officer holds his office until he resigns, is removed by the Board, or his successor is elected and qualified. Each director holds his office until his successor is elected and qualified or his earlier resignation or removal.

| Name                      | Age | Position   |
|---------------------------|-----|--|
|                           |     | President, Chief Executive Officer, Chief Financial Officer, Principal Accounting Officer, |
| Charles M. Piluso         | 5   | 5 Chairman of the Board and Treasurer  |
| Jason Nocco               | 30  | ) Secretary  |
| Lawrence M. Maglione, Jr. | 4   | 3 Director   |
| Richard P. Rebetti, Jr.   | 4:  | 3 Director   |
| John Argen                | 5:  | 5 Director   |
| Joseph B. Hoffman         | 5:  | 2 Director   |
| Jan Burman                | 5'  | 7 Director   |
| Biagio Civale             | 7-  | 4 Director   |
| Howard Fensterman         | 5   | 5 Director   |

#### Charles M. Piluso, President, Chief Executive Officer, Chief Financial Officer, Principal Accounting Officer, Chairman of the Board and Treasurer

Prior to Data Storage Corporation, Mr. Piluso founded North American Telecommunication Corporation; facilities based Competitive Local Exchange Carrier licensed by the Public Service Commission in ten states, serving as the company's Chairman and President from 1997 to 2000. Between 1990 and 1997, Mr. Piluso served as Chairman & founder of International Telecommunications Corporation, a facilities-based international carrier licensed by the Federal Communications Commission.

Founded International Telecommunications Corporation in 1990 and grew from two employees to 135 employees with \$170 million in revenues by 1997. The company had operations, agreements and partnerships in many countries including Russia, Ukraine, Jordan, Israel, United Kingdom, Dominican Republic, Chile and Canada. During his tenure, Mr. Piluso grew the company to the fifth largest international facilities based carrier in the USA within five years. In 1995 Mr. Piluso sold an interest to Ronald Lauder's Venture Group and then finally cashed out in 1997 to a Latin America Group.

Mr. Piluso's career in the telecommunications industry began in 1978 when he joined ITT Corporation's Telephone Equipment Division. Over the years, Mr. Piluso was promoted from Sales to Sales Management, Marketing and Business Development in their Long Distance Division until 1984. He left ITT to become the General Manager of the New York region for United Technologies Corporation's telephone unit.

Mr. Piluso graduated from St. John's University in 1976 with a Bachelor's Degree, received a Master's of Arts in Political Science and Public Administration, and earned a Masters of Business Administration in May 1986. Mr. Piluso was an Instructor Professor at St. John's University from 1986 through 1988 in the College of Business. Member of the Board of Trustees: Molloy College; Member of the Board of Governors: Saint John's University; and, received the 2001 Outstanding Alumni Award: Saint John's University.

#### Jason Nocco, Secretary

Mr. Nocco joined Data Storage Corporation in 2001 and was promoted to Secretary in 2008. Mr. Nocco is responsible for Data Storage Corporation's Information Technology including Data Center Management, Technical Support Group, Client Installation, Channel Partner Support and Client Help Desk. Prior to Data Storage Corporation, Mr. Nocco was employed by Cablevision Systems Corporation and The Dime Bank. Mr. Nocco holds a Bachelors of Science in Computer Technology and Networking from State University of New York and is also a graduate of the Executive Master's in Business Administration degree program at the Zicklin School of Business at CUNY Baruch College.

#### Lawrence A. Maglione, Director

Mr. Maglione is a partner in the accounting firm Eisner & Maglione CPAs, LLC. Mr. Maglione, a co-founder of Data Storage Corporation, is a financial management veteran with more than 24 years of experience. Prior to joining Data Storage Corporation Mr. Maglione was a co-founder of North American Telecommunications Corporation, a local phone service provider which provides local and long distance telephone services and data connectivity to small and medium sized businesses.

At North American Telecommunications Corporation Mr. Maglione was Chief Financial Officer, Executive Vice President and was responsible for all finance, legal and administration. During his tenor Mr. Maglione successfully raised over \$100 million in debt and equity funding for North American Telecommunications Corporation.

Prior to North American Telecommunications Corporation Mr. Maglione spent over 14 years in public accounting and he brings a broad range of experience related to companies in the technology, retail services and manufacturing industries.

Mr. Maglione is a member of the New York State Society of CPAs. He holds a Bachelor of Science degree in Accounting; a Master's of Science in Taxation and is a Certified Public Accountant.

#### Richard P. Rebetti Jr., Director

Prior to working for Data Storage Corporation, Mr. Rebetti was a co-founder of North American Telecommunications Corporation, where he worked from December of 1997 through February of 2001. North American Telecom is a competitive local exchange carrier offering local, long distance and data services to small and medium size businesses.

Mr. Rebetti was responsible for Systems and Technology, which included, Information Systems, Internet services, service delivery and Operational Support Systems. During the initial two years he was also responsible for billing, corporate marketing and client care.

Prior to working for North American Telecommunications Corporation, Mr. Rebetti worked for RSL COM, U.S.A., Inc., formally International Telecommunications Corporation (ITC). He was a co-founder of ITC in May of 1990. During his first 5 years at ITC, he was responsible for setting up and managing the accounting, billing and M.I.S. departments. During his last year and a half at RSL COM, U.S.A., Inc. he was President of RSL Com PriceCall, Inc. RSL Com PriceCall was the enhanced services division of RSL COM, U.S.A., Inc. During his tenure as President of PrimeCall, annual revenue went from \$4,000,000 in 1995 to \$40,000,000 in 1997.

Mr. Rebetti has a Bachelors of Science Degree in Finance and an Advanced Professional Certificate in Accounting from St. John's University, New York, as well as a Masters of Business Administration in Management from City University of New York, Baruch College.

#### John Argen, Director

John Argen is a Business Consultant and Developer specializing in the information technology, telecommunications and construction industries. He is a seasoned professional that brings 30 years of experience and entrepreneurial success from working with small business owners to Fortune 500 firms.

From 1992 to 2003, John Argen was the CEO and founder of DCC Systems, a privately held nationwide Technology Design / Build Construction Development and Consulting Solutions firm. Mr. Argen built DCC Systems from the ground up, re-engineering the firm several times to meet the needs of its clientele and enabled DCC Systems to produced gross revenues exceeding 100 million dollars in 2000.

John has been a guest speaker at numerous corporate seminars and industry shows. He has been featured on NBC's "Business Now" which accredited his Technology Construction Management methodology as an innovative process for implementing high tech projects on time and within budget.

Prior to DCC Systems Mr. Argen held senior management positions at ITT/Metromedia (15 years) and was VP of Engineering & Operations at DataNet, a Wilcox & Gibbs company (2 years). Throughout his corporate tenure he has worked in Operations, Marketing, Systems Engineering, Telecommunications and Information Technology. In a career that spans 30 years e he has had full responsibility for technology related and construction projects worth over a billion dollars.

John Argen graduated Pace University with a BPS in Finance. His commitment to continued education is reflected in his completion to over 2000 hours of corporate sponsored courses. Mr. Argen also holds a Federal Communication Commission (FCC) Radio Telephone 1st Class License.

#### Joseph B. Hoffman

Mr. Hoffman, a partner with Kelley Drye & Warren LLP, is a business lawyer with special focus in telecommunications transactions. Mr. Hoffman's practice encompasses a wide variety of issues confronting telecom and technology companies. He advises on purchase and sale of assets and companies as well as financing transactions, including venture capital, equipment leasing and institutional, and executive compensation matters.

He also represents investment companies, real estate developers, lenders and thoroughbred industry interests with respect to various corporate, financing, real estate and tax matters. Mr. Hoffman heads up the Commercial Group in Kelley Drye & Warren's Tysons Corner, Virginia and Washington offices

#### Jan Burman

Since 1978, Jan Burman has brought a unique style and personal sensitivity to the business of real estate development. He has an insight for spotting hidden opportunities that lesser-trained eyes overlook. This adds up to consistent results: value for partners, dividends for investors, and outstanding properties for tenants and buyers. Among his successes: a divestiture of nearly \$140 million in holdings to First Industrial Realty Trust; he conceived and developed LI's largest independent "golden age" community to date, The Meadows; he co-developed The Bristal, a growing family of prestigious Assisted Living communities; and, over the years, he has collaborated on the purchase and/or development of over 15 million square feet of property, from Canada to Florida. Jan, also a CPA, is the founder, past president and chairman of ABLI, the Association for a Better Long Island, which is an aggressive multi-focus lobby created to protect the economic needs of Nassau and Suffolk Counties. He is also a member of the Corporate Advisory Council for the School of Management at Syracuse University, from where he received his MBA.

#### Biagio Civale

Mr. Civale has a long, successful career in Telecommunications and as a distinguished Arbitrator with both NASD Regulations, Inc. and the American Arbitration Association. As an Arbitrator over the past 32 years, he has dealt with issues surrounding the performance of and adherence to contracts and relationships and responsibilities between and among Clients and Stockbrokers.

As Vice President of Business Development for North American Telecom, Mr. Civale created new business opportunities and alliances around the globe. As Regional Vice President for RSLCOM, he planned and implemented an international Telecommunications network inter-connecting 22 countries on four continents. And, as VP of International Business Development for International Telecommunications Corporation, he was directly responsible for obtaining operating agreements with 24 countries and reached 5th internationally.

Prior to International Telecommunications Corporation, Mr. Civale held various General Management positions with a number of International Business Concerns. Mr. Civale is fluent in 5 languages, has a degree from the University of Pisa and has studied Law at the University of Florence. Mr. Civale is also a member of the Data Storage Corporation Board of Directors.

#### **Howard Fensterman**

Howard Fensterman is the managing partner at Abrams, Fensterman, Fensterman, Eisman, Greenberg, Formato & Einiger, LLP.

Mr. Fensterman is involved in all facets of the law firm's practice, including representing corporations, partnerships, LLCs and LLPs, as well as other business entities and individuals in connection with litigation, settlement negotiations, purchase and sale of business entities, asset-based lending, matrimonial and family law, shareholder and partnership agreements, and real estate matters. Mr. Fensterman also represents health care professionals and facilities in a variety of matters including professional misconduct and enforcement actions by state and federal regulators.

Mr. Fensterman was nominated by Governor Paterson to serve on the New York State Public Health Council. The New York State Senate unanimously confirmed Mr. Fensterman's appointment. Mr. Fensterman also serves on the Public Health Council Establishment Committee. Mr. Fensterman is a member of the Board of Trustees of the Crohn's and Colitis Foundation of America - Long Island Chapter. Mr. Fensterman is also a member of the Board of Directors and Executive Committee of Herald National Bank.

#### **Term of Office**

Our directors are appointed for a one-year term to hold office until the next annual general meeting of our shareholders or until removed from office in accordance with our bylaws. Our officers are appointed by our board of directors and hold office until removed by the board.

#### Audit Committee

The Company does not have an independent audit committee

#### Family Relationships

No family relationships exist among our directors or executive officers.

#### **Involvement in Certain Legal Proceedings**

To our knowledge, during the past five years, none of our directors, executive officers, promoters, control persons, or nominees has been:

- • the subject of any bankruptcy petition filed by or against any business of which such person was a general partner or executive officer either at the time of the bankruptcy or within two years prior to that time;
- convicted in a criminal proceeding or is subject to a pending criminal proceeding (excluding traffic violations and other minor offenses);
- subject to any order, judgment, or decree, not subsequently reversed, suspended or vacated, of any court of competent jurisdiction, permanently or temporarily enjoining, barring, suspending or otherwise limiting his involvement in any type of business, securities or banking activities; or
- • found by a court of competent jurisdiction (in a civil action), the Commission or the Commodity Futures Trading Commission to have violated a federal or state securities or commodities law.

#### Compliance with Section 16(A) Of the Exchange Act.

Section 16(a) of the Exchange Act requires the Company's officers and directors, and persons who beneficially own more than 10% of a registered class of the Company's equity securities, to file reports of ownership and changes in ownership with the Securities and Exchange Commission and are required to furnish copies to the Company. To the best of the Company's knowledge, any reports required to be filed were timely filed in fiscal year ended December 31, 2009.

#### **Code of Ethics**

The company has adopted a Code of Ethics applicable to its Chief Executive Officer and Chief Financial Officer. This Code of Ethics is incorporated by reference to Form 10-K filed on March 31, 2009.

#### ITEM 11. EXECUTIVE COMPENSATION

#### **Compensation of Executive Officers**

The following summary compensation table sets forth all compensation awarded to, earned by, or paid to the named executive officers paid by us during the fiscal years ended December 31, 2009 and 2008 in all capacities for the accounts of our executives, including the Chief Executive Officer (CEO) and Chief Financial Officer (CFO):

#### SUMMARY COMPENSATION TABLE

| Name and<br>Principal<br>Position                                 | Year         | Sa | ılary (\$)        | Bonus (\$) | Stock<br>Awards (\$) | Option<br>Awards (\$) | Non-Equity<br>Incentive<br>Plan<br>Compensation<br>(\$) | Non-Qualified<br>Deferred<br>Compensation<br>Earnings (\$) | All Other<br>Compensation<br>(\$) | Totals (\$)          |
|---|--------------|----|-------------------|------------|----------------------|-----------------------|---|--|-----------------------------------|----------------------|
| Charles M. Piluso President, Chief Executive Officer and Director | 2009         | \$ | 9,135             | 0          | 0                    | 0                     | 0   | 0  | 0                                 | \$ 9,135             |
| Director  | 2009         | Ф  | 9,133             | 0          | 0                    | 0                     | 0   | 0  | 0                                 | 9,133                |
|   | 2000         |    |                   | Ů          | · ·                  | · ·                   | · ·   | Ţ,   | v                                 |                      |
| Jason Nocco<br>Secretary  | 2009<br>2008 | \$ | 113,720<br>96,500 | 0          | 0                    | 0                     | 0   | 0  | 0                                 | \$ 113,720<br>96,500 |
| Peter O'Brien President, Chief Executive Officer, Treasurer, and  |              |    | Ź                 |            |                      |                       |   |  |                                   |                      |
| Secretary   | 2009         |    | N/A               | N/A        | N/A                  | N/A                   | N/A   | N/A  | N/A                               | 0                    |
|   | 2008         |    | 0                 | 0          | 0                    | 0                     | 0   | 0  | 0                                 | 0                    |

# **Employment Agreements**

We do not have any employment agreements in place with our officers and directors.

# $\underline{\textbf{Compensation of Directors}}$

Directors do not receive any compensation for their services as directors. The Board of Directors has the authority to fix the compensation of directors. No amounts have been paid to, or accrued to, directors in such capacity.

#### ITEM 12. SECURITY OWNERSHIP OF CERTAIN BENEFICIAL OWNERS AND MANAGEMENT

The following table sets forth each person known by us to be the beneficial owner of five percent or more of the Company's Common Stock, all directors individually and all directors and officers of the Company as a group. Except as noted, each person has sole voting and investment power with respect to the shares shown.

|   | Amount and |             |
|---|------------|-------------|
|   | Nature of  | Percent of  |
|   | Beneficial | Outstanding |
| Name and Address of Beneficial Owner (1)(2)     | Ownership  | Shares (3)  |
| Charles M. Piluso                               | 9,409,229  | 68%         |
| Lawrence M. Maglione, Jr.                       | 33,172     | *%          |
| Jan Burman                                      | 2,982,523  | 21%         |
| Richard P. Rebetti, Jr.                         | 8,172      | *%          |
| Scott Burman                                    | 316,350    | 2%          |
| David Burman                                    | 316,350    | 2%          |
| Steve Krieger                                   | 316,350    | 2%          |
| All Executive Officers and Directors as a group | 12,433,096 | 96.7%       |

<sup>\*</sup> Less than 1%

- (1) The address for each person is 401 Franklin Avenue, Garden City, N.Y. 11530.
- (2) Under the rules of the SEC, a person is deemed to be the beneficial owner of a security if such person has or shares the power to vote or direct the voting of such security or the power to dispose or direct the disposition of such security. A person is also deemed to be a beneficial owner of any securities if that person has the right to acquire beneficial ownership within 60 days of the date hereof. Unless otherwise indicated by footnote, the named entities or individuals have sole voting and investment power with respect to the shares of common stock beneficially owned.
- (3) Based upon 13,665,399 shares issued and outstanding as of April 15, 2010. Unless otherwise indicated in the footnotes to the above table and subject to community property laws where applicable, we believe that each shareholder named in the above table has sole or shared voting and investment power with respect to the shares indicated as beneficially owned.

# ITEM 13. CERTAIN RELATIONSHIPS AND RELATED TRANSACTION, AND DIRECTOR INDEPENDENCE

None

#### ITEM 14. PRINCIPAL ACCOUNTANT FEES AND SERVICES

#### **Audit Fees**

For the Company's fiscal years ended December 31, 2009 and 2008, we were billed approximately \$33,500 and \$23,000 for professional services rendered for the audit and review of our financial statements.

#### **Audit Related Fees**

There were no fees for audit related services for the years ended December 31, 2009 and 2008.

# Tax Fees

For the Company's fiscal years ended December 31, 2009 and 2008, we were not billed for professional services rendered for tax compliance, tax advice, and tax planning.

#### **All Other Fees**

The Company did not incur any other fees related to services rendered by our principal accountant for the fiscal years ended December 31, 2009 and 2008.

Pursuant to the requirements of Section 13 or 15(d) of the Securities Exchange Act of 1934, the registrant has duly caused this report to be signed on its behalf by the undersigned thereunto duly authorized.

Effective May 6, 2003, the Securities and Exchange Commission adopted rules that require that before our auditor is engaged by us or our subsidiaries to render any auditing or permitted non-audit related service, the engagement be:

- approved by our audit committee; or
- entered into pursuant to pre-approval policies and procedures established by the audit committee, provided the policies and procedures are detailed as to the particular service, the audit committee is informed of each service, and such policies and procedures do not include delegation of the audit committee's responsibilities to management.

Our entire board of directors pre-approves all services provided by our independent auditors. The pre-approval process has just been implemented in response to the new rules. Therefore, our board of directors does not have records of what percentage of the above fees were pre-approved. However, all of the above services and fees were reviewed and approved by the entire board of directors either before or after the respective services were rendered.

# **PART IV**

# ITEM 15. EXHIBITS, FINANCIAL STATEMENT SCHEDULES.

- a) Documents filed as part of this Annual Report
- 1. Consolidated Financial Statements
- 2. Financial Statement Schedules
- 3. Exhibits

| Exhibits # | <u>Title</u>   |
|------------|--|
| 14         | Code of Ethics (incorporated by reference to Form 10-K filed on March 31, 2009)  |
| 31.1       | Certification of President, Chief Executive Officer, Chief Financial Officer, Chairman of the Board of Directors Pursuant to Section 302 of the Sarbanes-Oxley Act of 2002 |
| 32.1       | Certification of President, Chief Executive Officer, Chief Financial Officer, Chairman of the Board of Directors Pursuant to Section 906 of the Sarbanes-Oxley Act of 2002 |

# **SIGNATURES**

Pursuant to the requirements of Section 13 or 15(d) of the Securities Exchange Act of 1934, the registrant has duly caused this report to be signed on its behalf by the undersigned, there unto duly authorized.

#### DATA STORAGE CORPORATION

By: /s/Charles M. Piluso

President, Chief Executive Officer Chief Financial Officer Principal Executive Officer Principal Accounting Officer

Dated April 15, 2010

Pursuant to the requirements of the Securities Exchange Act of 1934, this report has been signed below by the following persons on behalf of the registrant and in the capacities and on the dates indicated.

| Signature(s)         | Title  | Date           |
|----------------------|--|----------------|
| /s/Charles M. Piluso | President, Chief Executive Officer<br>Chief Financial Officer<br>Principal Executive Officer<br>Principal Accounting Officer | April 15, 2010 |
| Charles M. Piluso    |  |                |

# CERTIFICATION OF CHIEF EXECUTIVE OFFICER AND CHIEF FINANCIAL OFFICER PURSUANT TO 18 U.S.C. SECTION 1350, AS ADOPTED PURSUANT TO SECTION 906 OF THE SARBANES-OXLEY ACT OF 2002

#### I, Charles M. Piluso , certify that:

- 1. I have reviewed this Form 10-K of Data Storage Corporation;
- 2. Based on my knowledge, this report does not contain any untrue statement of a material fact or omit to state a material fact necessary to make the statements made, in light of the circumstances under which such statements were made, not misleading with respect to the period covered by this report;
- 3. Based on my knowledge, the financial statements, and other financial information included in this report, fairly present in all material respects the financial condition, results of operations and cash flows of the registrant as of, and for, the periods present in this report;
- 4. The registrant's other certifying officer(s) and I are responsible for establishing and maintaining disclosure controls and procedures (as defined in Exchange Act Rules 13a-15(e) and 15d-15(e)) and internal control over financial reporting (as defined in Exchange Act Rules 13-a-15(f) and 15d-15(f)) for the registrant and have:
  - a) Designed such disclosure controls and procedures, or caused such disclosure controls and procedures to be designed under our supervision, to ensure that material information relating to the registrant, including its consolidated subsidiaries, is made known to us by others within those entities, particularly during the period in which this report is being prepared;
  - Designed such internal control over financial reporting, or caused such internal control over financial reporting to be designed under our supervision, to provide reasonable assurance regarding the reliability of financial reporting and the preparation of financial statements for external purposes in accordance with generally accepted accounting principals;
  - c) Evaluated the effectiveness of the registrant's disclosure controls and procedures and presented in this report our conclusions about the effectiveness of the disclosure controls and procedures, as of the end of the period covered by this report based on such evaluation; and
  - d) Disclosed in this report any change in the registrant's internal control over financing reporting that occurred during the registrant's most recent fiscal quarter (the registrant's fourth fiscal quarter in the case of an annual report) that has materially affected, or is reasonably likely to materially affect, the registrant's internal control over financial reporting; and
- 5. The registrant's other certifying officer(s) and I have disclosed, based on our most recent evaluation of internal control over financial reporting, to the registrant's auditors and the audit committee of the registrant's board of directors (or persons performing the equivalent functions):
  - a) All significant deficiencies and material weaknesses in the design or operation of internal control over financial reporting which are reasonably likely to adversely affect the registrant's ability to record, process, summarize and report financial information; and
  - b) Any fraud, whether or not material, that involved management or other employees who have a significant role in the registrant's internal control over financial reporting.

Data

| Signature             | Title                              | Date           |
|-----------------------|------------------------------------|----------------|
| /s/ Charles M. Piluso | President, Chief Executive Officer | April 15, 2010 |
| Charles M. Piluso     |                                    |                |

TP:41 -

#### CERTIFICATION OF CHIEF EXECUTIVE OFFICER AND PRINCIPAL FINANCIAL OFFICER PURSUANT TO 18 U.S.C. SECTION 1350

In connection with this Annual Report of Data Storage Corporation (the "Company") on Form 10-K for the year ending December 31, 2009, as filed with Securities and Exchange Commission on the date hereof (the "Report"), I, Charles M. Piluso, Chief Executive Officer of the Company, certifies to the best of his knowledge, pursuant to 18 U.S.C. Sec. 1350, as adopted pursuant to Sec. 906 of the Sarbanes-Oxley Act of 2002, that:

- Such Annual Report on Form 10-K for the year ending December 31, 2009, fully complies with the requirements of section 13(a) or 15(d) of the Securities Exchange Act of 1934; and
- 2. The information contained in such Annual Report on Form 10-K for the period ending December 31, 2009, fairly presents, in all material respects, the financial condition and results of operations of Data Storage Corporation

| Signature             | Title                              | Date           |
|-----------------------|------------------------------------|----------------|
| /s/ Charles M. Piluso | President, Chief Executive Officer | April 15, 2010 |
| Charles M. Piluso     |                                    |                |